Contents lists available at ScienceDirect



Journal of King Saud University - Science

journal homepage: www.sciencedirect.com



Fertigation of wheat (*Triticum aestivum* L.) cultivars with zinc leads to enhanced yield and marginal rate of return in silty loamy soils

Muhammad Iqbal Makhdum^{a,*}, Muhammad Abid^{a,**}, Sibgha Noreen^b, Rafa Almeer^c, Vaseem Raja^d, Muhammad Salim Akhter^b

^a Department of Soil Science, Bahauddin Zakariya University Multan, Pakistan

^b Department of Botany, Bahauddin Zakariya University Multan, Pakistan

^c Department of Zoology, College of Science, King Saud University, P.O. Box 2455, Riyadh 11451, Saudi Arabia

^d University Centre for Research and Development, Chandigarh University, Gharuan, 140413, Punjab, India

ARTICLE INFO

Keywords: Wheat cultivars, Zn fertigation, Leaf area index Growing degree days Partial nutrient budget Grain yield Harvest index Maximum rate of return, value-cost ratio

ABSTRACT

This study was aimed to understand the role of Zn fertilizer (ZnSO₄·7H₂O) applied through soil media, foliar spray and in combination for enhancing yield and marginal rate of return of wheat crop in filed conditions. Four wheat cultivars; Anaj-2017; Akbaer-2019; FSD-2008 and Zincol-2016 were sown in randomized complete block design in field. The Zn fertilizer was applied as soil media, foliar spray and in combination of soil + foliar media. A significant enhancement in plant height (18.2 %), leaf area index (28 %), heat unit efficiency (25.1 %) and SPAD (23 %) value was observed in wheat cultivars with Zn fertilization. However, the impact of soil + foliar media (T4) Zn application (15 kg ZnSO₄ ha^{-1} (soil) + 1 % ZnSO₄ foliar spray solution) was higher than soil media or foliar spray. The protein, ash, fat and phytate contents were enhanced to 13.38 %, 2 %, 0.57 % and 27 % respectively while significant decrease in α -amylase (-29 %) and was recorded after Zn fertilization. At T4 considerable enhancement in grain yield (4.2 tons ha⁻¹), harvest index (55.3 %), internal use efficiency and partial nutrient budget was recorded. It was observed that uptake K, N, Zn and Fe were enhanced while that of P were reduced after Zn fertigation especially at T4 in wheat cultivars. The value cost ratio (VCR) and marginal rate of return (MRR) to farmers was better at T4 as compared to T1-T3 in all wheat cultivars. Finally, Zn applied as soil + foliar spray was most effect while among cultivars Zincol-2016 and Akbar-2019 showed more yield potential than Anai-2017 and FSD-2008. It has been established that the soil-plant-mineral nutrition nexus is the road leading to fetching higher income, sequestration of carbon dioxide from the air and also ensuring food and nutrition security.

1. Introduction

Food security has been a longstanding concern for humanity since time immemorial to date. However, since the start of 21st century climate change, soilage of water and soil resources and reduction in yield of agricultural crops are the consistent threats to human existence. So, it is the need of time to ensure food security in order to eliminate hunger and pandemic malnutrition across the globe. The United National Sustainable Development Goals (SDGs-2015) were devised to eliminate hunger from the word by 2050 (Fanzo et al., 2020). However, there are many hurdles in attaining these goals, amongst decrease in soil fertility is of main concern (Alloway, 2009). The nutrient deficient soils are the main cause of reduction in crop yield of economically important crops. As adequate supply of soil microand macro-nutrients are required for proper physiological and biochemical activities by plants (Noreen et al., 2018). Although Zn is required in limited quantity, its absence adversely impacts the development and efficiency of plants. Since Zn can't be subbed by some other metal particle for completing physiological and biochemical activities in plant's cellular system (Bänziger and Long, 2000, Noreen et al., 2023), therefore its adequate supply in the soils is essential for optimal growth of the plants. While on the other hand, Zn deficiency in common nutrient chaos in soils of many countries including Pakistan that ultimatly results in reduction in productivity of crops as well as nutritional value of the

* Corresponding author. ** Corresponding author.

https://doi.org/10.1016/j.jksus.2024.103389

Received 31 May 2024; Received in revised form 30 July 2024; Accepted 5 August 2024 Available online 6 August 2024

1018-3647/© 2024 The Authors. Published by Elsevier B.V. on behalf of King Saud University. This is an open access article under the CC BY license (http://creativecommons.org/licenses/by/4.0/).

E-mail addresses: drmimakhdum@yahoo.com (M.I. Makhdum), muhammad.abid@bzu.edu.pk (M. Abid).

crops. The soils are deficient in Zn followed by Fe, B, Mo, Cu and Mn minerals. The extent of Zn deficiency is 87 %, 37 %, 47 % and 90 % in soils of Punjab, Khyber Pakhtunkhwa, Sindh and Balochistan provinces, respectively (Zia et al., 2006). In wheat, grain and seed production was affected negatively to a greater proportion in comparison with total dry matter yield due to Zn deficiency. The critical deficiency concentration was below 15–20 mg Zn kg⁻¹. This was due to impairment of pollen fertility development during reproductive stage (Cakmak, 2008b).

The Zn deficiency limits the net photosynthetic rate, inhibits RNA synthesis, and restricts growth and development leading to showing of the chlorosis in the interveinal area. Zn absorbed through roots was well distributed among leaves, stems and roots, while foliar droplets moved primarily towards expanding leaf tips and showing a little flow towards the older organs (Huang et al., 2000, Thiébaut and Hanikenne, 2022). The plants did not have the ability to store up Zn for its later movement towards the growing plants, when it was needed during growth and development (Smith et al., 2021). There are evidences that micronutrient contents in wheat grains have been reduced to half i.e. Zn (-33–35 %), iron and copper (-39 %), as recorded between 1843–1960, for example prior to the presentation of high yielding cultivars, from that point, a sharp decrease in Zn, Fe, Cu, I and Se was seen after 1960 s. the grain crops are normally low in Zn contents and this problems is more terrible in Zn-deficient soils (Fan et al., 2016).

Wheat is the main staple dietary food of billions of humans on earth. It is the need of time that wheat grains may not only provide sufficient number of calories to meet physiological necessities but additionally be stacked with higher fundamental dietary supplements (Torun et al., 2000). The agronomic biofortification is considered a "shotgun" way to deal with right the lack of Zn components either through application in the soil as well as through foliage taking during the vegetative and reproductive stages (Cakmak, 2008a). In this regard, this study was aimed to understand the role of Zn fertilizer application as foliar and soil media in enhancing growth, grain yield and marginal rate of return of wheat crop in filed conditions.

2. Materials and Methods

2.1. Experimental details

Four local wheat cultivars *viz*. Akbar-2016, Zincol-2016, Anaj- 2017 and FSD-2008 were selected from AARI. An experiment was designed on field conditions at Experimental Research Station, Department of Soil Science, Bahauddin Zakariya University, Multan-Pakistan. Experimental field area, was divided into four plots, with a size of 5.0 m^2 . Each plot was sub divided into four sub-plots having 4 cultivars and 4 fertilizer levels, totaling 16 sub-plots (Fig. S4). The seeds were sown using handdrill by keeping the line distance of 25 cm from one another with uniform seed wight of 25 kg ha⁻¹ for each cultivar.

Soil and irrigation water samples were analyzed before cultivation (Tables S1-S3). Before planting, the seeds were treated with fungicide, Thiophanate-methyl-70 % WP (3 g kg⁻¹ seed weight) as a preventive measure to control contagious fungicides on seed surface. The ZnSO₄·7H₂O was used as the source of Zn to be used in three different modes; T1 = control (water spray only); T2 = 15 kg Zn SO₄·7H₂O ha⁻¹ (added manually in soil before sowing), T3 = foliar spray of 1 % Zn SO₄·7H₂O solution at tillering (0.5 %) and anthesis (0.5 %) @ 600 L ha⁻¹ foliar spray and T4 = 15 kg Zn SO₄·7H₂O ha⁻¹ (added manually in soil before sowing) + foliar spray of 1 % Zn SO₄·7H₂O solution at tillering (0.5 %) and anthesis (0.5 %) @ 600 L ha⁻¹ foliar spray. Basal fertilizer doses were used at the rate of 120 kg ha⁻¹N (urea, 46 % N); 80 kg P₂O₅ ha⁻¹ (TSP, 46 % P₂O₅) and 60 kg K₂O ha⁻¹ (Sulphate of potash).

2.2. Measurements

Plant height was recorded at the time of maturity while and leaf area index was estimated from mature leaves of five plants by procedures of Amanullah et al. (2009) and Ahmad et al. (2015). Heat-use productivity (HUE) [kg ha⁻¹ °C/day] was worked out according to Nandini and Sridhara, (2019).

2.3. Gas exchange attributes

The gas exchange characteristics were recorded utilizing Infrared Gas Analyzer (IRGA) [LCI-Framework, ADC-Bioscientific Ltd., Hoddesdon, UK]. The flag leaves were enclosed in an assimilation chamber and gas exchange parameters were recorded in data logger in about 2 min, when no noticeable changes in leaf respiration were registered. Under atmospheric CO_2 and ambient light conditions, data on photosynthesis were recorded at 09:00 to 10:00 a.m under a clear sky and saturating light conduction.

2.4. Grain yield and its components

The wheat crop was harvested at its physiological maturity stage (when the green color from the glumes and kernels had disappeared completely) during 2nd week of April. The grain yield and its determinants were quantified. The central rows were harvested manually, bundled, sundried *in-situ* and total biological yield was recorded. The different parameter for grain yield was also measured according to Islam et al. (2017).

2.5. Harvest index

The harvest index refers to crop simulation model that accounts to the fraction of the total aboveground biomass allocated to the grain portion. It was enumerated according to formula of Kemanian et al. (2007).

$$Harvestindex(\%) = rac{Totalgrainyiled(tha - 1)}{Totalbiomass(tha - 1)} imes 100$$

2.6. Ionic constituents

The Ryan et al. (2001) technique was employed to estimate ionic constituents (K, Zn, Fe) from oven dried grains by Flame Photometer (PFP Jenway Staffardshire, U.K). The N concentration was determined by Kjeldahl method Bradstreet (1954) and P by colorimetry (ammonium vanadate-ammonium molybdate, yellow color method (Allen, 1940). The material was digested by using digestion mixture [nitric acid-perchloric acid (HNO₃ – HClO₄, 2:1 ratio)].

2.7. Nutritional analysis

The grain protein, fat and ash contents according to the methodology of Rehman et al. (2020). The α -amylase was determined by Bernfeld (1951), while phytate contents were assayed by Haug and Lantzsch (1983) methodology.

2.8. Nutrient-use-efficiency

The nutrient-use-efficiency parameters including partial factor productivity (PFP); internal use efficiency (IUE); partial nutrient budget (PNB); agronomic efficiency (AE), apparent recovery efficiency (ARE) and physiological efficiency (PE) were estimated by Rawal et al. (2022) equations.

2.9. Economic analysis

The nutrient economic analysis Zn fertilization on wheat cultivars was worked out (Program, 1988), while economic metrics, i.e., marginal rate of return (MRR), net present worth (NPW) and value cost ratio (VCR) were computed according to Sarkar et al. (2018). The mean wheat

grain yield data were adjusted down by 12.5 % in order to narrow the possible yield gap that might had happened due to differences in field management and experimental grain yield. The costs incurred in farm inputs and wheat grains harvested were calculated on hectare basis in Pakistan rupees (PKR ha⁻¹). The MRR determines the returns per unit of investment in fertilizer between a pair of treatments and expressed as a percentage.

2.10. Statistical analysis

The experimental work was in Randomized Complete Block Design. Each experimental unit was repeated four time. CoStat (6.311) a computer-based software was used for statistical analysis. The main effects were compared using the least significance difference (LSD) test at 0.05 level of probability.

3. Results

3.1. Plant height and leaf area index (LAI)

The results revealed that plant height and LAI were significantly affected by Zn fertilization. However, more pronounced increase in these parameters was observed at T4 as compared to T1-T3. Among cultivars, Akbar-2019 and Zincol-2016 were more responsive to plant height with an increase of 18.0 % and 18.2 % respectively at T4 as compared to Anaj-2017 and FSD-2008 which exhibited 15.3 % and 10.9

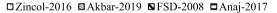
% enhancement respectively (Fig. 1). Similarly, Anaj-2017 followed by Zincol-2016, Akbar-2019 and FSD-2008 resulted in 28 %, 20.4 %, 16.1 % and 11.9 % respectively increase in LAI at T4 over T1 (Fig. 1).

3.2. Heat unit efficiency (HUE) and SPAD

Zn fertilization has a positive effect on HUE and SPAD values. HUE was more significantly improved to 8.1 % (Akbar-2019), 14.7 % (Akbar-2019) and 25.1 % (Zincol-2016) at T2, T3 and T4 respectively. While, amongst wheat cultivars maximum enhancement in SPAD at T2 (8 %), T3 (14 %) and T4 (23 %) was observed in Zincol-2016. Zincol-2016 and Akbar-2019 were more responsive to Zn treatments in terms of HUE and SPAD (Fig. 1).

3.3. Gas exchange attributes

Data for transpiration rate (*E*), stomatal conductance (*gS*), substomatal conductance (*Ci*) and net photosynthetic rate (*A*) showed significant response to Zn fertilization (Fig. 2). Among treatments T4 showed maximum enhancement up to 38 %, 38.4 %, 32.8 % and 26.6 % in *Ci*, *gS*, *A*, and *E* respectively. However, among cultivars better response of Zn fertilization with respect to *Ci* and *A* was observed in FSD-2008; *gS* in Zincol-2016 and *E* in Akbar-2019 (Fig. 2).



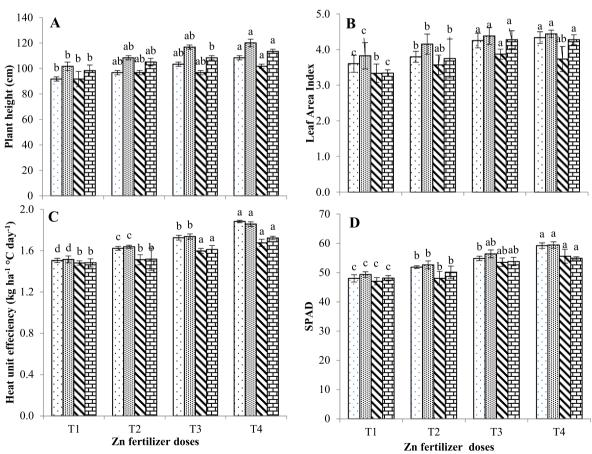


Fig. 1. (A) Plant height (cm); (B) leaf area index; (c) heat unit efficiency (Kg ha⁻¹ °C⁻¹ day) and SPAD value of wheat cultivars fertigated with Zn fertilizer. T1 = control (water spray); T2 = 15kgZnSO₄·7H₂O ha⁻¹; T3 = Foliar application of ZnSO₄·7H₂O solution 1 % (0.5 %+0.5 %) at tillering and anthesis stages; T4 = 15kgZnSO₄·7H₂O ha⁻¹ (soil applied) + foliar spray of ZnSO₄·7H₂O solution 1 % (0.5 %+0.5 %) at tillering and anthesis stages; different letters (a-c) on bars represent significant difference among treatments at p < 0.05 (DMRT).

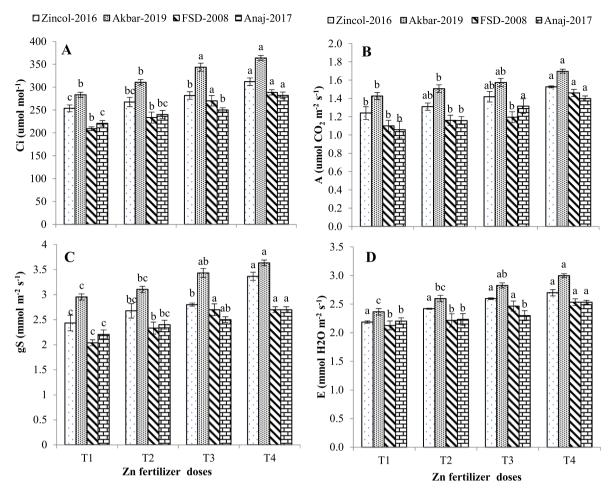


Fig. 2. (A) net photosynthetic rate (A); (B) transpiration rate (E); (C) stomatal conductance (gS) and (D) sub stomatal CO₂ concentration (Ci) of wheat cultivars fertigated with Zn fertilizer. Different letters (a-c) on bars represent significant difference among treatments at p < 0.05 (DMRT).

3.4. Yield attributes

It has been observed that yield attributes showed significant response to Zn fertilization. Among Zn fertilizer treatment (T1-T4) maximum yield, i.e. number of tillers; spike length; grains/spike; thousand grain weight; spikelet/spike and grain yield were gained T4 (Fig. 3). It has been observed that as compared to other cultivars Akbar-2019 produced maximum productive tillers at all Zn fertilizer does, i.e. T1 (295), T2 (300), T3 (307) and T4 (307). Data revealed that higher number of grains spike⁻¹ were produced by Akbar-2019 (57, 52, 50 and 47) followed by FSD-2008 (53, 49, 43 and 43), Zincol-2016 (51, 49, 46 and 45) and Anaj-2017 (46, 45, 43 and 40) at T4, T3, T2 and T1 respectively. Maximum 1000 grain weight was observed at T4 in Akbar-2019 (53 g) as compared to Zincol-2016 (46 g), FSD-2008 (44 g) and Anaj-2017 (41 g). With respect to spike length at treatment T4 the maximum length was observed in Akbar-2019 (14 cm) followed by FSD-2008 (13.2 cm), Zincol-2016 (12.4 cm) and Anaj-2017 (12.5 cm). The highest number of spikelets spike⁻¹ were recorded in Akbar-2019 (20) as all other cultivars. Similarly, in terms of grain yield cultivars were ranked in order of Akbar-2019 (4.2 tons ha⁻¹) > Zincol-2016 (4.0 tons ha⁻¹) > FSD-2008 (3.8 tons ha⁻¹) > Anaj-2017 (3.8 tons ha⁻¹) at T4 (Fig. 3).

3.5. Total biological yield and harvest index (HI)

Zn fertilization caused a significant enhancement in total biological yield and harvest index of all wheat cultivars (Fig. 3). Maximum biological yield (7.8 tons ha^{-1}) was obtained at T4 in Akbar-2019 as compared to other treatments and cultivars. Similarly, highest HI was

again maintained by cv. Akbar-2019 at T4 (55.3 %) as compared to T1 (47.1), T2 (49.1) and T3 (52.8 %). The response of wheat cultivars was ranked, Akbar-2019 > FSD-2008 > Zincol-2016 > Anaj-2017 for total biological yield and HI (Fig. 3).

3.6. Protein fat, ash and phytate contents

The Zn fertilization caused a significant effect on protein, ash, fat and phytate contents of wheat cultivars (Table 1). Among cultivars Akbar-2019 and Zincol-2016 gathered higher protein contents (13.38 and 12.75Kg Kg⁻¹) respectively as compared FSD-2008 and Anaj-2017 (12.26 and 12.35 Kg Kg⁻¹) respectively at T4. The Abkar-2019 and Zincol-2016 gathered higher fat content (0.57 and 0.47 Kg Kg⁻¹) at T4 as compared to T1 (0.11 Kg Kg⁻¹). The ash contents were also increased from 1.8 Kg Kg⁻¹ (T1) to 2.0 Kg Kg⁻¹ (T4) in Zincol-2016 and Akbar-2019. Similarly, the phytate contents were also enhanced with Zn fertilization however maximum enhancement of 27 % was observed in Anaj-2017 at T4 (Table 1).

3.7. α -amylase activity

Data showed that grain α -amylase activity was significantly affected in response to Zn fertilization and among cultivars (Table 1). The amylase activity was lower gradually with application of Zn fertilizer in all cultivars. Maximum reduction (29 %) in amylase activity was observed in Anaj-2017 at T4. However, at T3 and T2 maximum reduction was 8 % and 2 % respectively in Zincol-2016 (Table 3).

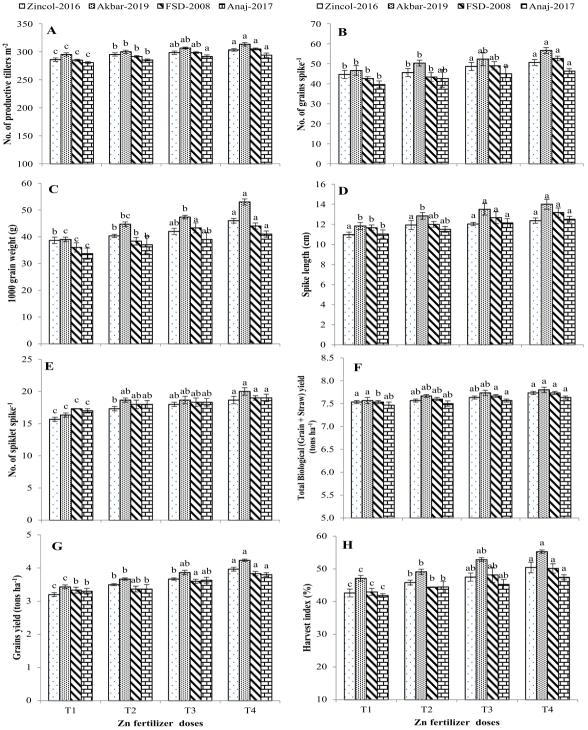


Fig. 3. (A) No. of productive tillers; (B) no. of grains spike⁻¹; (c) 1000 grain weight (g); (d) spike length (cm); (E) number of spikelets spike⁻¹; (F) total biological yield (grain + straw) tons ha⁻¹, (G) grain yield (tons ha⁻¹ and (H) harvest index (%) of wheat cultivars fertigated with Zn fertilizer. Different letters (a-c) on bars represent significant difference among treatments at p < 0.05 (DMRT).

3.8. Ionic constituents in grains

Zn fertilization caused a significant enhancement in grain nitrogen (N), potassium (K) and zinc (Zn) contents (Table 2). Maximum N concentration of 1.7 % was recorded at T4 (Akbar-2019) followed by 1.65 %, 1.63 % and 1.6 % in Zincol-2016, Anaj-2019 and FSD-2008 respectively at T4. The K contents were increased with Zn fertilization, among cultivars, cvs. Akbar -2019 maintained highest (37 %) increase in K contents at T4 as compared to T2 (12 %) and T3 (23.5 %). Similarly, highest Zn contents (59.7 mg kg⁻¹) were observed in at T4 in Akbar-2019 followed by 56.8 mg kg^{-1} in Zoncol-2016. In response to Zn contents the cultivars were arranged in the order of Akbar-2019 > Zincol-2016 > Anaj-2017 > FSD-2008 (Table 2).

The data revealed that Phosphorus (P) and Iron (Fe) contents were

Table 1

The protein; fat; ash; α -amylase activity and phytatic acid content (%) of wheat cultivars fertigated with Zn fertilizer.

| Treatments | Cultivars | | | | Mean |
|----------------|-------------------|-----------------|----------------|------------------|-------------------|
| | Zincol- 2016 | Akbar- 2019 | FSD- 2008 | Anaj- 2017 | |
| Protein conte | ents | | | | |
| T1 | 12.28a | 12.15b | 11.51a | 11.52b | 11.86a |
| T2 | 12.08a | 12.75ab | 11.63a | 11.65ab | 12.03a |
| T3 | 12.53a | 13.23a | 11.93a | 12.05ab | 12.44a |
| T4 | 12.75a | 13.38a | 12.26a | 12.35a | 12.69a |
| Replicates: ns | , Cultivars: ***, | Treatments: *** | , Interaction: | *** | |
| | | | | | |
| Fat contents | | | | | |
| T1 | 0.11d | 0.11d | 0.11d | 0.10d | 0.11d |
| T2 | 0.32b | 0.36b | 0.29b | 0.33b | 0.33b |
| T3 | 0.24c | 0.30c | 0.26c | 0.28c | 0.27c |
| T4 | 0.47a | 0.57a | 0.42a | 0.424 | 0.47a |
| Replicates: ns | , Cultivars: ***, | Treatments: *** | , Interaction: | *** | |
| | | | | | |
| Ash contents | | | | | |
| T1 | 1.80a | 1.80a | 1.41a | 1.46a | 1.62a |
| T2 | 1.81a | 1.91a | 1.48a | 1.52a | 1.68a |
| Т3 | 1.92a | 1.94a | 1.63a | 1.58a | 1.77a |
| T4 | 2.00a | 2.00a | 1.67a | 1.67a | 1.84a |
| Replicates: ns | , Cultivars: ***, | Treatments: *** | , Interaction: | *** | |
| | | | | | |
| α-amylase ac | tivity | | | | |
| T1 | 80.3a | 76.2a | 81.0a | 80.8a | 79.6a |
| T2 | 78.4ab | 69.4b | 77.0b | 71.9b | 74.2a |
| Т3 | 73.7b | 65.4c | 72.9c | 68.3c | 70.1c |
| T4 | 71.0c | 64.0b | 57.4d | 60.1d | 64.3d |
| Replicates: ns | Cultivars: ***, | Treatments: *** | , Interaction: | *** | |
| | | | | | |
| Phytic acid c | ontent | | | | |
| T1 | 10.89b | 11.15b | 10.85b | 11.03a | 10.98b |
| T2 | 11.88ab | 11.78ab | 12.86a | 12.49a | 12.25ab |
| T3 | 13.14a | 12.76a | 12.96a | 12.19a 12.29a | 12.20ab 12.79a |
| T4 | 12.62a | 13.02a | 13.78a | 12.90a | 13.08a |
| | | Treatments: *** | | | |

Values are means; letters (a-d) are significant difference among treatments at p < 0.05 (DMRT).

reduced with application of Zn fertilizer (T2-T4). The P contents in grains of wheat cultivars were decreased from 24 %, 17 % and 7.5 % at T4, T3 and T2 respectively in Akbar-2019. Similarly, grain Fe contents were also reduced in all wheat cultivars with maximum reduction of 24 % in Akbar-2019 at T4 (Table 2).

3.9. Zinc nutrient-use efficiency

Wheat cultivars showed significant response to zinc nutrient use efficiency attributes including partial factor productivity (PFP); internal use efficiency (IUE); partial nutrient budget (PNB); agronomic efficiency (AE), apparent recovery efficiency (ARE) and physiological efficiency (PE) after application of zinc fertilizer (Fig. 4). It has been observed that cuv. Akbar-2019 maintained higher PFP value of 64 kg kg $^{-1}$ at T4. Averaged across Zn doses at T4 the cvs. Zincol-2016 and Akbar-2019 proved to be highly Zn efficient by keeping IUE of 218 and 201 kg kg^{-1} respectively as compared to 186 and 171 kg kg^{-1} by Anaj-2017 and FSD-2008 respectively. In Akbar-2019 the maximum PNB of 0.57 kg kg^{-1} was attained by crop treated at T4 compared to 0.11 kg kg⁻¹ T1. Similarly, AE value for Akbar-2019 was of 29.6 kg kg⁻¹ was highest at T4 as compared to 10 kg kg⁻¹ at T1. The Zn bio-fortified cultivars (Akbar-2019 and Zincol-2016) had better ARE values of 36.5 and 34.2kg kg^{-1} compared to 29.9 to 29.4 kg kg^{-1} by cvs. FSD-2008 and Anaj-2017 respectively at T4. Similarly, averaged across cultivars, maximum PE values of 69 kg kg⁻¹ were attained by Akbar-2019 at T4 as compared to 38, 42 and 20 kg kg⁻¹ at T3, T2 and T1 (Fig. 4).

Table 2

Effect of different Zn fertilizer on nitrogen (N), phosphorous (P), potassium (K), zinc (Zn) and iron (Fe) contents in grains of four wheat cultivars (Zincol-2016, Akbar-2019, FSD-2008 and Anaj-2017).

| Treatments | Zincol- | Akbar- | FSD- | Anaj- | Mean |
|----------------------|-------------------|------------------|----------------|----------------|----------------|
| | 2016 | 2019 | 2008 | 2017 | |
| Nitrogen (N) | | | | | |
| T1 | 1.40c | 1.49b | 1.40b | 1.43b | 1.43c |
| T2 | 1.50bc | 1.59ab | 1.47ab | 1.49b | 1.51bc |
| T3 | 1.60ab | 1.63a | 1.53ab | 1.55ab | 1.58ab |
| T4 | 1.65a | 1.70a | 1.60a | 1.63a | 1.65a |
| Replicates: ns, Cult | tivars: ***, Trea | tments: ***, In | teraction: ** | | |
| | | | | | |
| Phosphorous | | | | | |
| (P) | | | | | |
| T1 | 0.51a | 0.53a | 0.47a | 0.45a | 0.49a |
| T2 | 0.48a | 0.49a | 0.47a 0.44a | 0.43a | 0.45a |
| T3 | 0.43a | 0.44a | 0.41a | 0.40a | 0.40a 0.42a |
| T4 | 0.40a | 0.40a | 0.38a | 0.40a 0.37a | 0.39a |
| Replicates: ns, Cult | | | | 0.37a | 0.39a |
| Potassium (K) | | itilients. , in | iteraction. | | |
| T1 | 0.50b | 0.51b | 0.49a | 0.47b | 0.49b |
| T2 | 0.56ab | 0.57ab | 0.43a 0.53a | 0.51ab | 0.54ab |
| T3 | 0.61ab | 0.63ab | 0.58a | 0.56ab | 0.60ab |
| T4 | 0.66a | 0.70a | 0.60a | 0.60a | 0.64a |
| Replicates: ns, Cult | | | | 0.000 | 0.0 14 |
| reprettes. no, our | , iiu | , 11 | actuction. | | |
| | | | | | |
| Zinc (Zn) | | | | | |
| T1 | 35.0d | 37.0d | 29.8d | 31.9d | 33.43d |
| T2 | 41.7c | 45.7c | 32.8c | 36.5c | 39.18c |
| T3 | 44.4b | 50.7b | 37.7b | 40.0b | 43.20b |
| T4 | 56.8a | 59.7a | 40.1a | 42.7a | 49.82a |
| Replicates: ns, Cul | tivars: ***, Trea | itments: ***, In | teraction: ** | | |
| | | | | | |
| Iron (Fe) | | | | | |
| T1 | 104.8a | 108.3a | 100.2a | 102.3a | 103.9a |
| T2 | 98.7a | 99.2b | 97.1b | 98.2b | 98.3b |
| Т3 | 96.8a | 97.8c | 94.2c | 95.1c | 95.9c |
| T4 | 94.3a | 82.2d | 92.0d | 93.0d | 93.6d |
| Replicates: ns, Cult | tivars: ***, Trea | tments: ***, In | teraction: *** | | |

Values are means; letters (a-d) are significant difference among treatments at p < 0.05 (DMRT).

3.10. Economic analysis

The Zn fertilization resulted in higher grain yield which ultimately resulted into better economic yield of wheat cultivars. It has been observed that value cost ratio (VCR) of 4.76:1 was achieved at T4 as compared to 3.95:1 and 3.41:1 at T3 and T2 respectively in cv. Akbar-2019 (Table 3). The marginal rate of return (MRR) was boosted with Zn fertilization (T2-T4) accounting 7-times greater over investment (Table 4). It has also been observed that at T4 net present worth was of PKR 109,700 as compared to PKR 83,600 and 77,100 at T3 and T2 respectively (Table 5).

3.11. Correlation analysis

The traits studied after Zn fertilization showed a significant correlation. The pH and HUE were strongly correlated with yield (SL, TGW, NGS, TBY, TGY and HI) and Zn nutrient use efficiency parameters (PE, ARE, AE, PNB, IUE and PFP). Similarly, all Zn nutrient use efficiency parameters were significantly positive correlated with yield attributes (Fig. 5).

4. Discussion

The balanced and precise application of mineral nutrients is a prerequisite and relevant tool to improve productivity of crops, achieving food security and also in relation to promoting sustainable and smart agriculture (Selim, 2021). Among mineral zinc (Zn) has been recognized



□ Zincol-2016 □ Akbar-2019 □ FSD-2008 □ Anaj-2017

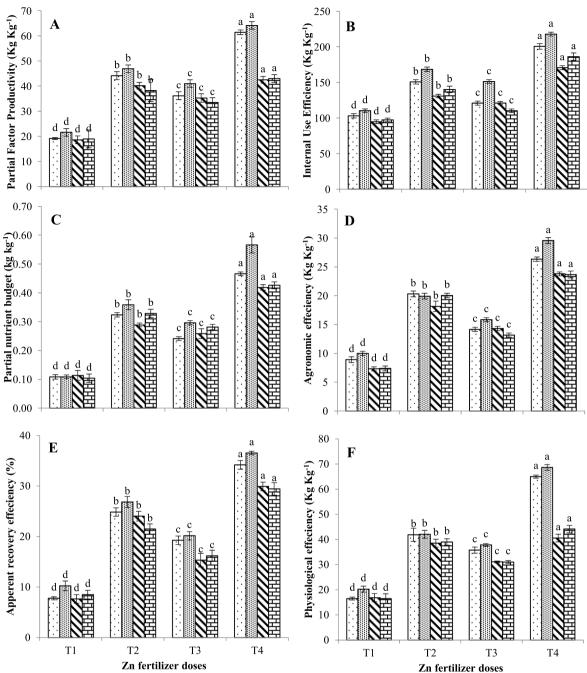


Fig. 4. (A) partial factor productivity; (B) internal use efficiency; (C) partial nutrient budget; (D) agronomic efficiency; (E) apparent recovery efficiency and (F) physiological efficiency of wheat cultivars fertigated with Zn fertilizer. Different letters (a-d) on bars represent significant difference among treatments at p < 0.05 (DMRT).

as essential micronutrient that has direct involvement in regulating the uptake and distribution of other essential nutrients for enhance plant growth and yield (Ghani et al., 2022). In this regard, Zn fertigation can potentially enhance growth of plants through improved nutrients up take supplying balanced nutrients supply for enhancing yield (Massoud et al., 2005, Shivay et al., 2014).

The results of this study revealed that application of 15 kg ZnSO₄. ha^{-1} in combination to foliar spray of 1 % (0.5 %+0.5 %) ZnSO₄ solution at tillering and anthesis stages (T4) enhanced leaf area index (LAI) and plant height of wheat crop when compared to control (T1). Bharti et al.

(2014) reported that 20 kg ZnSO₄ ha⁻¹ (soil media) + 0.5 % ZnSO₄ solution (foliar spray) increased plant height of wheat crop to 41.8 %. The foliar spray of 0.05 %Zn resulted in 69–78 % in wheat crop (Sultana et al., 2018). Moreover, Chaab et al. (2011) reported that LAI was enhanced with Zn application to wheat crop. It is evident accumulation of Zn in meristematic tissues leads to better LAI (Pearson and Rengel, 1995, Gowthami and Ananda, 2018).

Heat unit efficiency (HUE) determines the conversation of heat energy into dry matter and yield per unit degree days is determined by heat unit efficiency (HUE) per unit growing degree days. It is affected by

Table 3

Partial budget analysis of wheat cultivars fertigated with Zn fertilizer.

| Treatment | | Total costs that vary | Wheat grain | Grain yield increase over | % yield increase | Value of increased yield | Value cost |
|------------------------------|-----------------|-------------------------|--------------|---------------------------|------------------|--------------------------|-------------|
| kg ZnSO4 ha ⁻¹ | Cultivars | (PKR ha ⁻¹) | yield (t/ha) | control (t/ha) | over control | (PKR ha ⁻¹) | ratio (VCR) |
| T1 | Zincol- 2016 | | 2.7 | | | | |
| | Akbar- 2019 | | 2.8 | | | | |
| | FSD-2008 | | 2.5 | | | | |
| | Anaj-2017 | | 2.5 | | | | |
| T2 | Zincol- 2016 | 5100 | 2.9 | 0.2 | 7.40 | 11,600 | 2.27:1 |
| | Akbar- 2019 | 5100 | 3.1 | 0.3 | 10.7 | 17,400 | 3.41:1 |
| | FSD-2008 | 5100 | 2.7 | 0.2 | 8.0 | 11,600 | 2.27:1 |
| | Anaj-2017 | 5100 | 2.7 | 0.2 | 8.0 | 11,600 | 2.27:1 |
| Т3 | Zincol- 2016 | 4400 | 2.9 | 0.2 | 7.4 | 11,600 | 2.63:1 |
| | Akbar- 2019 | 4400 | 3.1 | 0.3 | 10.7 | 174,000 | 3.95:1 |
| | FSD-2008 | 4400 | 2.7 | 0.2 | 8.0 | 11,600 | 2.63:1 |
| | Anaj-2017 | 4400 | 2.7 | 0.2 | 8.0 | 11,600 | 2.63:1 |
| Τ4 | Zincol- 2016 | 7300 | 3.1 | 0.5 | 18.5 | 29,000 | 3.97:1 |
| | Akbar- 2019 | 7300 | 3.3 | 0.6 | 21.4 | 34,800 | 4.76:1 |
| | FSD-2008 | 7300 | 2.9 | 0.5 | 20.0 | 29,000 | 3.99:1 |
| | Anaj-2017 | 7300 | 2.9 | 0.5 | 20.0 | 29,000 | 3.99:1 |

Calculation based on: marketing of grain produce = PKR 58,000 ton⁻¹; cost of Zn SO₄·7H₂O (33 %) = PKR 300 kg⁻¹; variable labor charges for soil application and foliar sprays. T1 = control; T2 = (Soil application) = 15 kg ZnSO₄·7H₂O ha⁻¹; T3 (Foliar application) = ZnSO₄·7H₂O solution 1 % (0.5 %+0.5 %) at tillering and anthesis stages; T4 (Soil + Foliar application) = 15 kg ZnSO₄·7H₂O ha⁻¹ (soil applied) and Foliar spray of ZnSO₄·7H₂O solution 1 % (0.5 %+0.5 %) at tillering and anthesis stages.

Table 4

Economic analysis of wheat cultivars fertigated with Zn fertilizer.

| Treatment | Total input cost that varies (PKR ha^{-1}) | Wheat grain yield (t/ha) | Grain yield increase over control (t/ha) | Gross value of total grain yield (PKR ha ⁻¹) | Marginal benefit over costs and control (PKR ha^{-1}) | Marginal rate of return over investment in ZnSO ₄ (%) |
|-----------|---|-----------------------------|---|---|--|---|
| T1 | _ | 3.05 | - | 176,900 | _ | _ |
| T2 | 5100 | 3.40 | 0.35 | 197,200 | 20,300 | 398.04 |
| T3 | 4400 | 3.50 | 0.45 | 203,000 | 26,100 | 593.18 |
| T4 | 7300 | 4.00 | 0.95 | 232,000 | 55,100 | 754.48 |

Calculation based on: marketing of grain produce = PKR 58,000 ton⁻¹; cost of Zn SO₄·7H₂O (33 %) = PKR 300 kg⁻¹; variable labor charges for soil application and foliar sprays. T1 = control; T2 = (Soil application) = 15 kg ZnSO₄·7H₂O ha⁻¹; T3 (Foliar application) = ZnSO₄·7H₂O solution 1 % (0.5 %+0.5 %) at tillering and anthesis stages; T4 (Soil + Foliar application) = 15 kg ZnSO₄·7H₂O ha⁻¹ (soil applied) and Foliar spray of ZnSO₄·7H₂O solution 1 % (0.5 %+0.5 %) at tillering and anthesis stages.

Table 5

Economic analysis [net present worth (NPW)] of wheat cultivars fertigated with Zn fertilizer.

| Treatment | Cost of fertilizer applied (PKR ha ⁻¹) | Wheat grain yield (t/ha) | The open market value of grain produced (PKR ton ⁻¹) | Total cost (PKR ha ⁻¹) | Total Revenue (PKR ha ⁻¹) | Net present worth (PKR ha ⁻¹) |
|-----------|--|-----------------------------|--|---------------------------------------|--|--|
| T1 | _ | 3.05 | 58,000 | 115,000 | 176,900 | 61,900 |
| T2 | 5100 | 3.40 | 58,000 | 120,100 | 197,200 | 77,100 |
| T3 | 4400 | 3.50 | 58,000 | 119,400 | 203,000 | 83,600 |
| T4 | 7300 | 4.00 | 58,000 | 122,300 | 232,000 | 109,700 |

Calculation based on: marketing of grain produce = PKR 58,000 ton⁻¹; cost of Zn SO₄·7H₂O (33 %) = PKR 300 kg⁻¹; variable labor charges for soil application and foliar sprays. T1 = control; T2 = (Soil application) = 15 kg ZnSO₄·7H₂O ha⁻¹; T3 (Foliar application) = ZnSO₄·7H₂O solution 1 % (0.5 %+0.5 %) at tillering and anthesis stages; T4 (Soil + Foliar application) = 15 kg ZnSO₄·7H₂O ha⁻¹ (soil applied) and Foliar spray of ZnSO₄·7H₂O solution 1 % (0.5 %+0.5 %) at tillering and anthesis stages.

environmental factors, plant species and their genetic makeup, plantation time and density in relation to different agro-ecological zones (Sattar et al., 2015). The outcomes of our data revealed that wheat cultivars especially Akbar-2019 and Zincol-2016 better utilized light energy after fertigation with Zn. Sattar et al. (2015) stated that crops with better HUE utilizes solar energy more efficiently accelerating growth process. The availability of favorable temperatures results in uplift of different physio-chemical processes that ultimately results in better yield production per unit area. There are estimations that with one degree (°C) increase in temperature results in 6 % decrease in yield (Asseng et al., 2015).

The cereals are the main source dietary fibers, carbohydrates, proteins and lipids. A considerable increase in protein and fat contents was observed at T4 in all wheat cultivars. Kutman et al. (2012) stated that variation in protein content in wheat grain could be due to variation in grain size. The α -amylase is present in plants during germination stage

| | PH | | | | | | | | | | | | | |
|-----|---------|---------|----------|---------|---------|---------|---------|---------|---------|---------|---------|---------|---------|-----|
| PH | 1 | HUE | <u> </u> | | | | | | | | | | | |
| HUE | 0.635** | 1 | SL | | | | | | | | | | | |
| SL | 0.569** | 0.504** | 1 | TGW | | | | | | | | | | |
| TGW | 0.564** | 0.658** | 0.725** | 1 | NGS | | | | | | | | | |
| NGS | 0.416** | 0.633** | 0.633** | 0.750** | 1 | TBY | | | | | | | | |
| TBY | 0.494** | 0.741** | 0.655** | 0.688** | 0.639** | 1 | TGY | | | | | | | |
| TGY | 0.703** | 0.870** | 0.694** | 0.818** | 0.721** | 0.761** | 1 | н | | | | | | |
| HI | 0.662** | 0.764** | 0.683** | 0.731** | 0.735** | 0.707** | 0.821** | 1 | PE | | | | | |
| PE | 0.620** | 0.753** | 0.575** | 0.708** | 0.555** | 0.634** | 0.781** | 0.683** | 1 | ARE | | | | |
| ARE | 0.606** | 0.716** | 0.573** | 0.631** | 0.549** | 0.624** | 0.753** | 0.643** | 0.945** | 1 | AE | | | |
| AE | 0.564** | 0.678** | 0.554** | 0.635** | 0.539** | 0.590** | 0.727** | 0.628** | 0.949** | 0.981** | 1 | PNB | | |
| PNB | 0.648** | 0.744** | 0.623** | 0.677** | 0.573** | 0.639** | 0.807** | 0.676** | 0.948** | 0.975** | 0.974** | 1 | IUE | |
| IUE | 0.662** | 0.754** | 0.608** | 0.711** | 0.605** | 0.654** | 0.805** | 0.719** | 0.940** | 0.958** | 0.959** | 0.952** | 1 | PFP |
| PFP | 0.632** | 0.763** | 0.601** | 0.703** | 0.590** | 0.647** | 0.774** | 0.694** | 0.974** | 0.957** | 0.942** | 0.943** | 0.933** | 1 |

Fig. 5. Pearson correlation analysis of different parameters of four wheat cultivars reveals the effect of Zn fertilization. PH: plant height; HUE: heat unit efficiency: SL: spike length; TGW: 1000 grain weight; NGS: number of grains per spike; TBY: total biological yield; HI: harvest index; PE: physiological efficiency; ARE: apparent recovery efficiency; AE: agronomic efficiency; PNB: partial nutrient budget; IUE: internal use efficiency; PFP: partial factor productivity.

and pre-maturity stage of grain development where it is deposited in endosperm after maturity (Marchylo et al., 1980, Sudha and Stalin, 2015). There are confirmations that higher amount of α -amylase in wheat prompted decrease in grain yield, quality also economic loss. The maintenance of α -amylase at lower levels brings about further improves bread quality regarding textural properties and decreasing flexibility and lessening harm to dough (Barrera et al., 2016).

The quantity of Zn to be utilized as fertilizer for wheat crop has a significant importance as Zn fertilization results in enhancement of Zn contents that uplift the uptake of other minerals (N, P, K, Fe). Sultana et al. (2018) also reported that foliar feeding of durum wheat (G-3 genotype) with $ZnSO_4$ significantly enhanced Zn contents in grain. Results of this experiment also revealed that Zn contents in wheat grains were uplifted after Zn fertilization in all cultivars especially in Akbar-2019.

Zinc nutrient had a greater role in improving yield and yield components of wheat crop. The value of application of Zn fertilizer to wheat had a significant importance, particularly for growing of crops in alkaline- calcareous soils leading to better yield (Tawfik, 2022). Biological yield is an element of grain and straw yield addressing vegetative and reproductive development. The higher biological yield was obtained by the wheat crop at T4. The higher availability of Zn in relation to different supplements brought about better vegetative development with the beginning of improvement at the seedlings stage, consequently, higher creation of biomass yield. Previously Cakmak (2012) stated that Zn fertilizer increased biological yield in wheat. The cultivars on the other hand exhibited higher number of tillers, spike length, thousand grain weight and grain yield with Zn application especially at T4. Besides, the presence of higher Zn in the soil and it's uptake by the plants results in enhanced grain yield with higher proportions of protein and starch contents in the grains (Cakmak, 2012).

As Zn is highly mobile element in germinating seedlings and vegetative tissues its exogenous application results in increased grain Zn content (Palmgren et al., 2008). Boosted levels of Zn in plant tissues on the other hand enhanced the uptake of N, P, K and Zn while reduced Fe contents in wheat grains (Sher et al., 2022). The Zn bearing an essential component helps in up-regulation the efficiency of phosphate transporters, however, its deficiency may cause increased in P-uptake up to the toxic level. Aslam et al. (2014) described that Zn fertigation through external means enhanced the uptake of K⁺ due to opening of K⁺ channels by increased concentration of Zn in plant. Similarly, the increase in Zn content in grains after foliar Zn spray, enhanced Zn mobility in phloem and its rapidly translocation to the developing grains (Ghasal et al., 2017, Ahmed et al., 2019). However, Fe contents in grains were lowered after Zn fertilization in all wheat cultivars. Jat et al. (2018) reported similar results that Fe contents were reduced to 9 % and 11 % after application of 3.0 and 6.0 kg ha⁻¹ Zn respectively.

The fundamental criteria for proper development wheat crops lies in the fact that nutrients are used efficiently. After Zn fertigation the nutrient use efficiency of wheat cultivars was enhanced significantly especially at T4. The partial factor productivity (PFP) evaluated the worth of added Zn manure to wheat crops. The findings of this study indicated that efficiency of PFP was enhanced with Zn fertilization (T2-T4) and also showed positive correlation with yield attributes. The internal use efficiency (IUE) was greatly stimulated after in response to Zn fertilization. Kumar et al. (2022) also reported that Zn nutrient use efficiency could be improved by application of Zn fertilizer either in the soil and / or foliar feeding in wheat crop.

The agronomic efficiency (AE) determines the efficiency of Zn fertilizer towards increasing genetic yield potential of crop. While apparent recovery efficiency (ARE) and physiological efficiency (PE) determines the amount of Zn accumulated in the above ground parts and its effectiveness over crop seasons (Dai et al., 2010). The application of Zn either foliar or soil media enhanced AE, PE and ARE more significantly at T4. Previously Kumar et al. (2022) reported that AE was increased by addition of Zn fertilizer to a wheat crop.

The ultimate aim of the farmer is to get higher yield return after selecting best seed and usage of proper chemical fertilizers. Thus, it is basic to assess the income of investment on a crop. In this case, economic analysis was done to decide the benefit of adding Zn fertilizer to wheat crops which was improved to significant level with Zn fertilization (T2-T4). The importance of adding minerals was to increase the efficiency of field per unit area and to raise income to maintain the farming business a profitable one (Program, 1988). The marginal rate of return (MRR) and the profit of the former is associated to demand and market price. The attainment of 100 % MRR would be more profitable and economical for farmers (Program, 1988). Similarly, value cost ratio (VCR) ranges from 3:1 to 2:1 for wheat in irrigated area. The highest VCR value of 4.76:1 was observed in Akbar-2019 after application of Zn fertilizer (T4). It has been reported that a VCR of 3.0:1 – 7.0:1 is considered profitable (Zou et al., 2012).

5. Conclusion

The Zn fertilization on wheat cultivars exhibited positive effect on vegetative growth with respect to plant height, leaf area index, and heatunit efficiency. Similarly, protein, fat, ash and phytic acid contents were

increased while α-amylase contents were decreased in grains after Zn fertigation in any mode. The Zn fertilization resulted in appreciable increased in the determinants of grain yield and harvest index and ultimately better biological yield. The grain yield increased from 3.0 to 4.3 t/ha in various treatments. The highest values of these parameters were recorded at T4. The Zn nutrient fertilizer use efficiency was also improved after Zn application. Maximum values of minimum MRR, VCR and NPW were achieved to the amount of 755 %, 4.76:1 and PKR 109,700 compared to 398 %, 2.28:1 and PKR 61,900, respectively at T4. Concludingly, the cultivars Zincol-2016 and Akbar-2019 were more economical and profitable for general cultivation as compared to Anaj-2017 and FSD-0008 in sandy loam soils. In the arena of "Climate Smart Agriculture", the mineral nutrition is the tryst for potential increase in crop productivity and resilient to climate change. Furthermore, the fertilizer industry will be benefitted greatly by coating (<0.15 mm) urea, NP and NPK compound fertilizer with 1 % ZnSO₄·7H₂O nutrient.

Ethics approval.

Not applicable.

Consent to participate.

All authors consent to participate in the manuscript publication **Consent for publication**

All authors approved the manuscript to be published.

Funding

This research did not receive any specific grant from funding agencies in the public, commercial, or not-for-profit sectors.

CRediT authorship contribution statement

Muhammad Iqbal Makhdum: Writing – review & editing, Writing – original draft, Supervision, Conceptualization. Muhammad Abid: Writing – review & editing, Writing – original draft, Supervision, Conceptualization. Sibgha Noreen: Writing – review & editing, Writing – original draft, Formal analysis, Data curation, Conceptualization. Rafa Almeer: Writing – review & editing, Validation, Conceptualization. Vaseem Raja: Writing – review & editing, Validation, Resources, Conceptualization. Muhammad Salim Akhter: Writing – review & editing, Writing – original draft, Supervision, Conceptualization.

Declaration of competing interest

The authors declare that they have no known competing financial interests or personal relationships that could have appeared to influence the work reported in this paper.

Acknowledgement

This research article is the part of PhD research work of Muhammad Iqbal Makhdum performed at Department of Soil Science, Bahauddin Zakariya University Multan, Pakistan. The authors would like to extend their sincere appreciation to the Researchers Supporting Project Number (RSP2024R96), King Saud University, Riyadh, Saudi Arabia.

References

- Ahmad, S., Ali, H., Rehman A, U.R., Khan, R.J.Z., Ahmad, W., Fatima, Z., Abbas, G., Irfan, M., Ali, H., Khan, M.A., 2015. Measuring leaf area of winter cereals by different techniques: A comparison. Pak. J. Life Soc. Sci. 13, 117–125.
- Ahmed, N., Abid, M., Ali, M.A., Masood, S., Rashid, A., Noreen, S., Hussain, S., 2019. Zinc application enhances biological yield and alters nutrient uptake by cotton (*Gossypium hirsutum* L.). Commun. Soil Sci. Plant Anal. 50, 265–274.
- Allen, R.J.L., 1940. The estimation of phosphorus. Biochem. J. 34, 858.
 Alloway, B.J., 2009. Soil factors associated with zinc deficiency in crops and humans. Environ. Geochem. Health 31, 537–548.
- Amanullah, H., Marwat, K., Shah, P., Maula, N., Arifullah, S., 2009. Nitrogen levels and its time of application influence leaf area, height and biomass of maize planted at low and high density. Pak. J. Bot. 41, 761–768.

- Aslam, W., Arfan, M., Shahid, S.A., Anwar, F., Mahmood, Z., Rashid, U., 2014. Effects of exogenously applied Zn on the growth, yield, chlorophyll. Int. J. Pharm. Chem. Biol. Sci. 5, 11–15.
- Asseng, S., Ewert, F., Martre, P., Rötter, R.P., Lobell, D.B., Cammarano, D., Kimball, B.A., Ottman, M.J., Wall, G.W., White, J.W., 2015. Rising temperatures reduce global wheat production. N. Clim. Change 5, 143–147.

Bänziger, M., Long, J., 2000. The potential for increasing the iron and zinc density of maize through plant-breeding. Food Nutr. Bull. 21, 397–400.

- Barrera, G.N., Tadini, C.C., León, A.E., Ribotta, P.D., 2016. Use of alpha-amylase and amyloglucosidase combinations to minimize the bread quality problems caused by high levels of damaged starch. J. Food Sci. Technol. 53, 3675–3684.
- Bernfeld, P., 1951. Enzymes of starch degradation and synthesis. Adv. Enzymol. Relat. Areas Mol. Biol. 12, 379–428.
- Bharti, K., Pandey, N., Shankhdhar, D., Srivastava, P., Shankhdhar, S., 2014. Effect of exogenous zinc supply on photosynthetic rate, chlorophyll content and some growth parameters in different wheat genotypes. Cereal Res. Commun. 42, 589–600.
- Bradstreet, R.B., 1954. Kjeldahl method for organic nitrogen. Anal. Chem. 26, 185–187. Cakmak, I., 2008. Enrichment of cereal grains with zinc: agronomic or genetic
- biofortification? Plant Soil 302, 1–17. Cakmak, I., 2012. Zinc fertilizer strategy for improving yield. Fluid J. 20, 1815–1827.
- Cakmak, I., 2008b. Zinc deficiency in wheat in Turkey, in: Alloway, B.J. (Eds.), Micronutrient deficiencies in global crop production. Springer, Dordrecht. https://
- doi.org/10.1007/978-1-4020-6860-7_7. Chaab, A., Savaghebi, G.R., Motesharezadeh, B., 2011. Differences in the zinc efficiency
- among and within maize cultivars in a calcareous soil. Asian J. Agric. Sci. 3, 26–31. Dai, X.Q., Zhang, H.Y., Spiertz, J., Yu, J., Xie, G.H., Bouman, B., 2010. Crop response of
- Dai, A.Q., Zhang, H.Y., Spiertz, J., Yu, J., Xie, G.H., Bouman, B., 2010. Crop response of aerobic rice and winter wheat to nitrogen, phosphorus and potassium in a double cropping system. Nutr. Cycling Agroecosyst. 86, 301–315.
- Fan, T.-T., Wang, Y.-J., Li, C.-B., He, J.-Z., Gao, J., Zhou, D.-M., Friedman, S.P., Sparks, D. L., 2016. Effect of organic matter on sorption of Zn on soil: elucidation by Wien effect measurements and EXAFS spectroscopy. Environ. Sci. Technol. 50, 2931–2937.
- Fanzo, J., Covic, N., Dobermann, A., Henson, S., Herrero, M., Pingali, P., Staal, S., 2020. A research vision for food systems in the 2020s: defying the status quo. Glob. Food Sec. 26, 100397.
- Ghani, M.I., Saleem, S., Rather, S.A., Rehmani, M.S., Alamri, S., Rajput, V.D., Kalaji, H. M., Saleem, N., Sial, T.A., Liu, M., 2022. Foliar application of zinc oxide nanoparticles: an effective strategy to mitigate drought stress in cucumber seedling by modulating antioxidant defense system and osmolytes accumulation. Chemosphere 289, 133202.
- Ghasal, P.C., Shivay, Y.S., Pooniya, V., Choudhary, M., Verma, R.K., 2017. Response of wheat genotypes to zinc fertilization for improving productivity and quality. Arch. Agron. Soil Sci. 63, 1597–1612.
- Gowthami, V., Ananda, N., 2018. Impact of zinc and iron ferti-fortification on leaf area index, kernel yield, shelling percentage and iron uptake of groundnut (*Arachis hypogaea* L.) genotypes. I. J. Agric. Environ. Biotechnol. 11, 755–760.
- Haug, W., Lantzsch, H.J., 1983. Sensitive method for the rapid determination of phytate in cereals and cereal products. J. Sci. Food Agric. 34, 1423–1426.
- Huang, C., Barker, S.J., Langridge, P., Smith, F.W., Graham, R.D., 2000. Zinc deficiency up-regulates expression of high-affinity phosphate transporter genes in both phosphate-sufficient and-deficient barley roots. Plant Physiol. 124, 415–422.
- Islam, S., Ullah, S., Anjum, M.M., Nawab Ali, B.A., Ahmad, B., Ahmed, S., 2017. Impact of various levels of phosphorus on wheat (CV. Pirsabak-2013). I. J. Environ. Sci. Nat. Resour. 6, 106–111.
- Jat, R., Jat, H.S., Nanwal, R., Yadav, A., Bana, A., Choudhary, K., Kakraliya, S., Sutaliya, J.M., Sapkota, T.B., Jat, M.L., 2018. Conservation agriculture and precision nutrient management practices in maize-wheat system: effects on crop and water productivity and economic profitability. Field Crops Res. 222, 111–120.
- Kemanian, A.R., Stöckle, C.O., Huggins, D.R., Viega, L.M., 2007. A simple method to estimate harvest index in grain crops. Field Crops Res. 103, 208–216.
- Kumar, D., Patel, K.C., Ramani, V.P., Shukla, A.K., Behera, S.K., Patel, R.A., 2022. influence of different rates and frequencies of Zn application to maize–wheat cropping on crop productivity and Zn use efficiency. Sustainability 14, 15091.
- Kutman, U.B., Kutman, B.Y., Ceylan, Y., Ova, E.A., Cakmak, I., 2012. Contributions of root uptake and remobilization to grain zinc accumulation in wheat depending on post-anthesis zinc availability and nitrogen nutrition. Plant Soil 361, 177–187.
- Marchylo, B.A., Lacroix, L., Kruger, J., 1980. The Synthesis of α-Amylase in Specific Tissues of the Immature Wheat Kernel. Cereal Res. Commun. 61–68.
- Massoud, A., Abou-Zied, M., Bakry, M., 2005. Response of pea plants grown in clay soil to micronutrients and Rhizobium-inoculation. Egypt J. Appl. Sci. 20, 9–346.
- Noreen, S., Fatima, Z., Ahmad, S., Athar, H.U.R., Ashraf, M., 2018. Foliar application of micronutrients in mitigating abiotic stress in crop plants. Plant Nutr. Abiotic Stress Tolerance 95–117.
- Noreen, S., Sultan, M., Mahmood, S., Shah, K.H., Akhter, M.S., Zafar, Z.U., Parveen, M., Ogbaga, C.C., 2023. Zinc-induced enhancement in growth, ionic contents and yield of bio-fortified and standard wheat (*Triticum aestivum* L.) varieties. I. J. Applied Exp. Biol. 2, 115–124.
- Palmgren, M.G., Clemens, S., Williams, L.E., Krämer, U., Borg, S., Schjørring, J.K., Sanders, D., 2008. Zinc biofortification of cereals: problems and solutions. Trends Plant Ssci. 13, 464–473.
- Pearson, J., Rengel, Z., 1995. Uptake and distribution of ⁶⁵Zn and ⁵⁴Mn in wheat grownat sufficient and deficient levels of Zn and Mn: I during vegetative growth. J. Exp. Bot. 46, 833–839.
- Program, C.E., 1988. From agronomic data to farmer recommendations: an economics training manual, CIMMYT.

M.I. Makhdum et al.

- Rawal, N., Pande, K.R., Shrestha, R., Vista, S.P., 2022. Nutrient use efficiency (NUE) of wheat (*Triticum aestivum* L.) as affected by NPK fertilization. PLoS One 17, e0262771.
- Rehman, A., Farooq, M., Ullah, A., Nadeem, F., Im, S.Y., Park, S.K., Lee, D.J., 2020. Agronomic biofortification of zinc in Pakistan: Status, benefits, and constraints. Front. Sustain. Food Syst. 4, 591722.
- Ryan, J., Estefan, G., Rashid, A., 2001. Soil and plant analysis laboratory manual, ICARDA.
- Sarkar, D., Baishya, L.K., Meitei, C.B., Naorem, G.C., Thokchom, R.C., Singh, J., Bhuvaneswari, S., Batabyal, K., Das, R., Padhan, D., 2018. Can sustainability of maize-mustard cropping system be achieved through balanced nutrient management? Field Crops Res. 225, 9–21.
- Sattar, A., Iqbal, M.M., Areeb, A., Ahmed, Z., Irfan, M., Shabbir, R.N., Aishia, G., Hussain, S., 2015. Genotypic variations in wheat for phenology and accumulative heat unit under different sowing times. J. Environ. Agric. Sci. 2, 1–8.
- Selim, M.M., 2021. Introduction to the integrated nutrient management strategies, and contribution on yield and soil properties. J. Plant Sci. 9, 139.
- Sher, A., Sarwar, B., Sattar, A., Ijaz, M., Ul-Allah, S., Hayat, M.T., Manaf, A., Qayyum, A., Zaheer, A., Iqbal, J., 2022. Exogenous application of zinc sulphate at heading stage of wheat improves the yield and grain zinc biofortification. Agronomy 12, 734.
- Shivay, Y.S., Prasad, R., Pal, M., 2014. Effect of variety and zinc application on yield, profitability, protein content and zinc and nitrogen uptake by chickpea (*Cicer arietinum*). Indian J. Agron. 59, 317–321.

- Smith, C.A., Walworth, J.L., Comeau, M.J., Heerema, R.J., Sherman, J.D., 2021. Does foliar zinc application boost leaf photosynthesis of 'Wichita'Pecan fertigated with Zinc-EDTA? HortSci. 56, 579–582.
- Sudha, S., Stalin, P., 2015. Effect of zinc on yield, quality and grain zinc content of rice genotypes. I. J. Farm Sci. 5, 17–27.
- Sultana, S., Naser, H., Quddus, M., Shil, N., Hossain, M., 2018. Effect of foliar application of iron and zinc on nutrient uptake and grain yield of wheat under different irrigation regimes. Bangladesh J. Agric. 43, 395.
- Tawfik, O.H., 2022. Influence of zinc and humic acid on growth, yield and essential oil percentage of fennel (*Foeniculum vulgare Mill.*) plants. Sci. J. Flowers Ornamen. Plants 9, 397–407.
- Thiébaut, N., Hanikenne, M., 2022. Zinc deficiency responses: bridging the gap between Arabidopsis and dicotyledonous crops. J. Exp. Bot. 73, 1699–1716.
- Torun, B., Bozbay, G., Gultekin, I., Braun, H., Ekiz, H., Cakmak, I., 2000. Differences in shoot growth and zinc concentration of 164 bread wheat genotypes in a zincdeficient calcareous soil. J. Plant Nutr. 23, 1251–1265.
- Zia, M., Ahmad, R., Khaliq, I., Ahmad, A., Irshad, M., 2006. Micronutrients status and management in orchards soils: applied aspects. Soil Environ. 25, 6–16.
- Zou, C., Zhang, Y., Rashid, A., Ram, H., Savasli, E., Arisoy, R., Ortiz-Monasterio, I., Simunji, S., Wang, Z., Sohu, V., 2012. Biofortification of wheat with zinc through zinc fertilization in seven countries. Plant Soil 361, 119–130.