Journal of King Saud University - Science 35 (2023) 102496

Contents lists available at ScienceDirect

## Journal of King Saud University – Science

journal homepage: www.sciencedirect.com

### Original article

HOSTED BY

# Biological change of western Saudi Arabia: Alien plants diversity and their relationship with edaphic variables



## Saud T. Alharthi\*, Mohamed A. El-Sheikh, Ahmed A. Alfarhan

Department of Botany & Microbiology, College of Science, King Saud University, P.O. Box 2455, Riyadh 11451, Saudi Arabia

#### ARTICLE INFO

Article history: Received 5 October 2022 Revised 16 November 2022 Accepted 5 December 2022 Available online 9 December 2022

*Keywords:* Biodiversity Conservation Loss of habitats Alien species Red Sea

#### ABSTRACT

Objectives: In the current study, the diversity of invasive alien species in the diverse region of western Saudi Arabia and their existence in different habitats were examined. Methods: A total of 58 stands in different habitats (i.e., mountains, protected areas, wadis, coastal areas, farmlands, and ruderal areas) along the western region of Saudi Arabia were examined to record the different native and alien plant species in the study area. Results: The results revealed the existence of 146 plant species including 52 alien species. Alien plant species were characterized as casual (4 species), naturalized (45 species), and invasive (3 species). Invasive and casual species were mainly trees and shrubs while naturalized species were mainly annual herbs and subshrubs. Moreover, most of the invasive and casual alien species belonged to the American region while the naturalized species were mainly from the Saharo-Arabian region. Opuntia dillenii (Ker Gawl.) Haw. and Prosopis juliflora (Sw.) DC. showed the highest frequencies among the identified alien plant species as each was found in 4 out of the 6 examined habitats. Interestingly, P. juliflora was the only invasive species in the ruderal areas. O. dillenii dominated mountain habitats, protected areas, and farmlands. Canonical correspondence analysis showed that the distribution of O. dillenii was correlated with soil pH and organic matter content in the soil, while the distribution of P. juliflora showed a correlation with the soil contents of K, Ca, and Mn. Conclusions: The results of the current study could help in enhancing the strategic conservation of plants and controlling the spread of these invasive alien species in Saudi Arabia.

© 2022 The Author(s). Published by Elsevier B.V. on behalf of King Saud University. This is an open access article under the CC BY-NC-ND license (http://creativecommons.org/licenses/by-nc-nd/4.0/).

#### 1. Introduction

As one of the main threats to biodiversity in all ecosystems e.g., terrestrial, marine, and freshwater, biological invasion attracts more attention and research efforts over the last decades (Mačić et al., 2018). Invasive species are generally defined as the organisms introduced to places out of their natural distribution (intentionally or unintentionally by humans) and followed by successful establishment and dispersion or spreading without the assistance of people in natural or semi-natural habitat that led to negative impacts via significant changes in the native species composition in their own ecosystem (Yair et al., 2020). For example in

\* Corresponding author.

E-mail address: stalharthi@outlook.com (S.T. Alharthi).

Peer review under responsibility of King Saud University.



Saudi Arabia, *Argemone* sp. escaped from wheat farms and infest the natural habitats (Thomas et al., 2016). Invasive species have several harmful impacts on the local ecosystem including modifying habitats, affecting food web characteristics, modifying community composition, causing extinctions of local species and loss of native genotypes, and affecting the ecosystem processes and functioning (Vilà et al., 2010, Bellard et al., 2016, Mačić et al., 2018). According to the Convention on Biological Diversity (CBD), the ecological impacts of alien invasive species could be so severe that these species are considered among the major drivers of global biodiversity loss (CBD, 2022). Furthermore, introduction of invasive species may lead to severe negative socio-economic impacts that obviously hinder the ecosystem services and affect the human well-being (Vilà and Hulme, 2017).

Saudi Arabia is located between longitudes 34°40′E–55°45′E and latitudes 15°45′N–34°35′N (AlNafie, 2008) and consists mainly of a wide dry desert with an area of approximately 2,250,000 km<sup>2</sup> occupying the greatest section of the Arabian Peninsula. The flora of Saudi Arabia shares similar characteristics with different geological areas i.e., the northern and northwestern Mediterranean, the southeastern and northeastern Asia, and the western Africa. The

https://doi.org/10.1016/j.jksus.2022.102496

flora of Saudi Arabia was extensively investigated with the identification of 835 genera represented by 2,250 plant species (Collenette, 1985, 1998, 1999; Chaudhary, 1999-2001). Generally, the vegetation of Saudi Arabia belongs to the Saharo-Sindian phytogeographical region (Zohary, 1973) or to a mixture of different climatic conditions including Saharo-Arabian or Saharo-Sindian, Sindian, and Mediterranean regions (El-Sheikh et al., 2013, Al-Aklabi et al., 2016).

The western region of Saudi Arabia, with its diverse habitats, is considered among the richest regions of biodiversity in the Arabian Peninsula with the presence of large number of endemic, rare, threatened, and endangered plant species (Al-Abbasi et al., 2010, Al-Aklabi et al., 2016, Thomas et al., 2017, Al-Namazi et al., 2021). Biodiversity hotspots play pivot roles in the conservation strategic plans at both national and international levels (Hobohm et al., 2014). Although many studies examined the vegetation diversity and floristic structure of the western region of Saudi Arabia, no studies examined the presence and distribution of alien species in this area, nor their potential impacts on the plant diversity in this biodiversity hotspot.

The study of the impacts of alien invasive species on the biodiversity in the western Saudi Arabia is lacking. Nevertheless, it is considered as one of the most important aspect in planning of biodiversity conservation plans (Mačić et al., 2018). In Saudi Arabia, 55 alien or exotic species have been identified, most of them are limited to no more than 2 % in regions where they exist, but expectations show that they could potentially invade more than 10 or 15 % within the coming years (Alfarhan et al., 2021). Thomas et al. (2016) identified 48 exotic species in Saudi Arabia, of them only 6 species, namely Argemone mexicana L., Nicotiana glauca Graham, O. dillenii, Opuntia ficus-indica (L.) Mill., P. juliflora, and Trianthema portulacastrum L. showed negative impacts on the local habitats and species richness. Another study identified 42 alien plant species belong to 15 families and distribute among 11 different governorates in Saudi Arabia (Aljeddani et al., 2021). Calotropis procera (Aiton) W.T. Aiton as an invasive species in Taif region, Saudi Arabia showed a negative impact on the floristic composition and the associated plant communities (Al-Sodany et al., 2016). Similarly, the invasive shrub N. glauca showed a detrimental impact on the species richness and evenness in Taif region, western Saudi Arabia (Alharthi et al., 2021). Al-Robai et al. (2018) identified Cylindropuntia rosea (DC.) Backeb. for the first time near Jebel Hizna, Baljurashi region, southwestern Saudi Arabia as a serious invasive cactus species. Nevertheless, further studies are required to identify potential alien invasive species and their impacts on vegetation and flora of Saudi Arabia, especially in highly affected regions including western region of Saudi Arabia. Therefore, the current study was designed to examine the diversity of invasive alien species in the western region of Saudi Arabia and their existence in different habitats along the Red Sea coast.

#### 2. Materials and Methods

#### 2.1. Terminology

In the current study, the recorded alien plant species were defined and classified following Kowarik and Pyšek (2012), Richardson et al. (2000), and Vilà et al. (1999) into three categories as follows: 1) casual species indicating those plant species that may flourish or reproduce occasionally in an area, but do not form self-replacing populations, and rely on repeated introductions for their persistence, 2) naturalized species indicating plant species that reproduce consistently and sustain populations over many life cycles without direct intervention by humans; they often recruit

offspring freely, usually close to adult plants, and do not necessarily invade natural, semi-natural or human-made ecosystems, and 3) invasive species indicating naturalized plant species that produce productive offspring, often in large numbers, at considerable distances from parent plants, and thus have the potential to spread over a considerable area.

#### 2.2. Study area

The current study was performed in the western region of Saudi Arabia and included the Tihama plain and Sarawat Mountains with different habitats (i.e., mountains, protected areas, wadis, farmlands, ruderal areas, and coastal areas) along the coastal region of the Red Sea from Rabigh in the north (N24°38′38″ E39°93′18″) to Jeddah in the south (N24°26′59.5″ E39°14′41.1″) and from Al Figrah mountains in the north (N24°25′32″ E39°23′36″) at elevation of 2100 m above sea level (a.s.l.) to Raidah Sanctuary in the south (N18°20′95″ E42°40′96″) at elevation of 1900 m a.s.l. (Fig. 1). The western region of Saudi Arabia is characterized by sedimentary rocks with the presence of several sand dunes and salt marshes sloping from the mountains towards the Red Sea. The study was performed over a whole year starting from winter 2018 to fall 2019. A total of 58 stands in the different habitats along the western region of Saudi Arabia were examined.

#### 2.3. Identification of alien plant species

A list of all the plants found in the study area was prepared. For the purpose of the current study, the alien species was defined according to Richardson et al. (2000) as "the alien species (exotic plants, non-native plants, non-indigenous plants) are plant taxa in a given area whose presence is due to intentional or accidental introduction as a result of human activity." Identification of plants and their chorotypes and life forms, as well as the intentional and accidental introduction, were determined according to the flora references of Saudi Arabia (Collenette, 1985, 1998, 1999, Chaudhary, 1999-2001). The identification of alien species was revised in the King Saud Herbarium (KSUP). The habitats of each alien species were recorded during the different field trips.

#### 2.4. Density and cover estimation

Quadrat method was applied to estimate the density of each recorded plant in the different habitats. In each selected sampling stand, 5 quadrats were applied and the number of individuals per each plant species in each quadrat was counted. The quadrat area varied according to the plants' sizes with a minimum of  $5 \times 5$  m and a maximum of  $50 \times 50$  m. The average quadrat area was  $25 \times 25$  m. The density of each plant species was calculated following Ellenberg and Mueller-Dombois (1974). The density values were converted to number of individuals per hectare.

Pearson's correlation analysis between the densities of native and alien plant species recorded in all the studied quadrats was performed using IBM SPSS Statistics 20 (IBM Corp., Armonk, NY).

The plant cover and relative cover were estimated according to Kent (2012).

#### 2.5. Diversity indices

Several diversity indices were calculated (Pielou, 1975, Magurran, 1988, 2003). Briefly,  $\alpha$ -diversity (species richness) was calculated as the average number of species per stand. Shannon-Wiener index was used to calculate species relative evenness as follows:

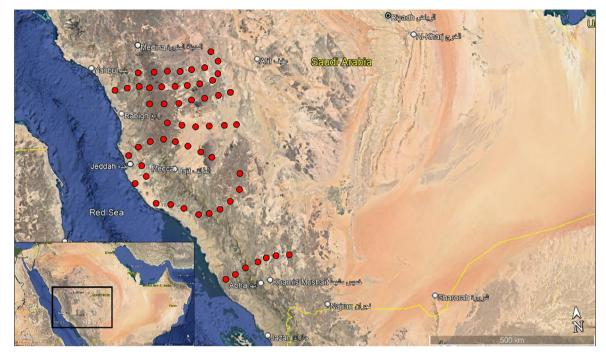


Fig. 1. A map of Saudi Arabia (left bottom corner) showing the study area inside the black box with a zoomed-in map showing the distribution of the 58 stands (red dots) in the western region of Saudi Arabia.

$$\widehat{H} = \sum_{i=1}^{s} p_i \log p_i$$

Species evenness was calculated using the following equation:

$$J' = \frac{\widehat{H}}{\widehat{H}_{max}}$$

where  $\hat{H}$  is the number derived from the Shannon diversity index and  $\hat{H}_{max}$  is the maximum possible value of  $\hat{H}$  (if every species was equally likely).

Simpson index was used to measure the relative concentration of dominance as follows:

$$C = \sum_{i=1}^{s} p_i^2$$

where (s) is the number of species and  $(p_i)$  is the relative cover value of the i-<sup>th</sup> species.

Seeds of the identified plant species were collected. Moreover, the dispersal types for most of the collected diaspores from the recorded species were examined using the scheme proposed by Dansereau and Lems (1957).

#### 2.6. Soil analysis

Soil samples were collected using a soil corer to the depth of 20 cm with tri-replicates for each stand. After air-drying of the soil samples, soil solution (1:5 w:v) was prepared to measure pH and electrical conductivity (EC). Soil texture was measured using Bouyoucos hydrometer (Allen, 1989). Organic matter (OM) content was measured using loss-on-ignition method (Allen, 1989). Atomic absorption spectroscopy was used to determine N and P contents in the soil. Contents of other nutrient elements (K, Ca, Mg, Na, F, and Mn) in the soil were analyzed using Inductively Coupled Plasma Mass Spectrometry (NexION<sup>TM</sup> 300D ICP-MS, PerkinElmer, Inc., MA, USA) method (Allen, 1989).

#### 2.7. Data analysis

The data matrix of species cover data was created with 58 stands, species cover values for the identified alien species and soil variables. Canonical correspondence analysis (CCA) was applied to examine the correlation between the soil variables and distribution of the identified alien species in the study area using the CANOCO software (Ter Braak and Smilauer, 2002). One-way ANOVA was performed to examine the variance in all diversity indices and soil parameters across different studied habitats via IBM SPSS Statistics 20 (IBM Corp., Armonk, NY). Means were compared using Duncan's multiple range test (p < 0.05).

#### 3. Results

#### 3.1. Floristic diversity and ecological analysis of the alien plant species

A list of all the 146 plant species (either alien or native) recorded in the study area along with their families and life forms is provided (Table S1). The results of the current study revealed the presence of 52 alien plant species (4 casual, 45 naturalized, and 3 invasive) in the western region of Saudi Arabia belonging to 25 different plant families with Asteraceae being the most represented family with 9 species followed by Gramineae (8 species). Several families were represented by only 1 species while Aizoaceae, Chenopodiaceae, Malvaceae, and Solanaceae were represented by 3 species each. Amaranthaceae, Lamiaceae, Leguminosae, and Zygophyllaceae were represented by 2 species (except *P. juliflora*) belonged to families that were represented by one species only.

The dominant life forms observed in the identified alien species were annual herbs (11 species) followed by subshrubs and shrubs (8 and 7 species, respectively). The three identified invasive species belonged to annual herbs, shrubs, and trees; while the casual identified species were 2 subshrubs, a shrub, and a tree.

#### Table 1

Floristic characteristics of alien plant species abundant in the western region of Saudi Arabia.

Species	Family	Life form	Chorotype/ Native range*	Sex form	Propagation/ Dispersal type	Flowering & fruiting period	
Casual							
Conocarpus erectus	Combretaceae	Shrub	TR AF-TR AM	Bisexual	Seeds/ Auxochore	March – May	
Cupressus sempervirens	Cupressaceae	Tree	AM	Bisexual	Seeds/ Barochore	March – May	
Heliotropium curassavicum	Boraginaceae	Subshrub	SA-SM	Bisexual	Nutlets/ Microsclerochore	January – May	
Lantana camara	Verbenaceae	Shrub	AM	Bisexual	Seeds/ Sarochore	April –September	
Naturalized							
Abutilon pannosum	Malvaceae	Shrub	SM	Bisexual	Seeds	June – September	
Aeluropus lagopoides	Gramineae	Perennial grass	EU-Sib-Med-IT	Bisexual	Seeds, Cuttings	December – July	
Aerva javanica	Amaranthaceae	Perennial herb	TR	Bisexual	Seeds, Cuttings	June – December	
Aizoon canariensis	Aizoaceae	Perennial herb	SM	Bisexual	Seeds/ Pterochore	August – December	
Aristida adscensionis	Gramineae	perennial grass	Med-IT-SA	Bisexual	Seeds/ Pogonochore	April – September	
Amaranthus hybridus	Amaranthaceae	Herb	Pleiotropic	Bisexual	Seeds/ Microsclerochore	April – November	
Bassia eriophora	Chenopodiaceae	Perennial herb	SA-SM	Bisexual	Seeds/ Microsclerochor	September – November	
Boerhaevia diffusa	Nyctaginaceae	Annual grass	TR AF	Bisexual	Seeds/ Sarochore	August – January	
Calendula arvensis	Asteraceae	Annual herb	Med-IT	Bisexual	Spikelet/ Pogonochore	November – March	
Calotropis procera	Asclepiadaceae	Shrub	SA-IT	Bisexual	Seeds/ Cyclochore	June – October	
Cenchrus ciliaris	Gramineae	Perennial grass	TR AF	Bisexual	Seeds/ Microsclerochore	March – November	
Centaurea pseudosinaica	Asteraceae	Annual herb	SA	Bisexual	Seeds/ Pterochore	April – November	
Centaurea sinaica	Asteraceae	Subshrub	SA	Bisexual	Seeds/ Pogonochore	April – November	
Chenopodium murale	Chenopodiaceae	Annual herb	SA-IT	Bisexual	Burrs/ Pogonochore	August – March	
Chrozophora oblongiflolia	Euphorbiaceae	Subshrub	SM	Bisexual	Seeds/ Desmochore	December – March	
Citrullus colocynthis	Cucurbitaceae	Perennial herb	SA	Bisexual	Seeds/ Desmochore	March – July	
Convolvulus arvensis	Convolvulaceae	Subshrub	TR	Bisexual	Seeds/ Sporochore	5 5	
		Subshrub	TR AF	Bisexual	, 1	January – April May – September	
Conyza stricta	Asteraceae				Seeds/ Sarochore	May – September	
Cynodon dactylon	Gramineae	Perennial grass	SA-IT	Bisexual	Seeds/ Sarochore	March – December	
Cyperus rotundus	Cyperaceae	Subshrub	Med-IT-TR AF	Bisexual	Seeds and suckers/ Microsclerochore	June – August	
Datura innoxia	Solanaceae	Shrub	Med.	Bisexual	Seeds/ Desmochore	June – November	
Dichanthium annulatum	Gramineae	Perennial grass	TR	Bisexual	Seeds/ Pogonochore	April – August	
Dipterygium glaucum	Capparaceae	Subshrub	SA	Bisexual	Seeds and vegetative parts/ Auxochore	June – September	
Emex spinosus	Polygonaceae	Annual herb	MedSA	Bisexual	Seeds and tubers/ Auxochore	October- January	
Fagonia bruguieri	Zygophyllaceae	Subshrub	SM	Bisexual	Seeds/ Pogonochore	July – December	
Fagonia indica	Zygophyllaceae	Annual herb	SA	Bisexual	Seeds/ Microsclerochore	August – January	
Hibiscus micranthus	Malvaceae	Shrub	Pleiotropic	Bisexual	Seeds/ Desmochore	June – August	
Launaea mucronata	Asteraceae	Annual herb	SA-SM	Bisexual	Seeds/ Microsclerochore	March – August	
Malva parviflora	Malvaceae	Annual herb	SA-SM	Bisexual	Seeds/ Microsclerochore	December – May	
Marrubium vulgare	Lamiaceae	Subshrub	Med-IT	Bisexual	Seeds/ Pterochore	June – September	
Nicotiana glauca	Solanaceae	Subshrub	AM	Bisexual	Seeds/ Sarochore	April – November	
Panicum turgidum	Gramineae	Perennial grass	SA	Bisexual	Seeds/ Pogonochore	July – December	
Phragmites australis	Gramineae	Perennial grass	MedIT-SA	Bisexual	Seeds/ Pterochore	September – October	
Picris cyanocarpa	Asteraceae	Annual herb	SA	Bisexual	Seeds/ Desmochore	January – April	
Portulaca oleracea	Portulacaceae	Annual herb	Cosm.	Bisexual	Seeds/ Pogonochore	June – October	
Reichardia tingitana	Asteraceae	Annual herb	Med-IT-SA	Bisexual	Seeds/ Pogonochore	January –June	
Rosmarinus officinalis	Lamiaceae	Shrub	Med	Bisexual	Seeds/ Microsclerochore	August – December	
Salsola imbricate	Chenopodiaceae	Subshrub	SA	Bisexual	Seeds/ Pogonochore	June – September	
Senna italic	Leguminosae	Subshrub	SM	Bisexual	Seeds/ Microsclerochore	March – October	
Sesuvium portulacastrum	Aizoaceae	Herb	AM	Bisexual	Seeds, Cutting/ Auxochore	March – August	
Solanum nigrum	Solanaceae	Annual herb	Cosm.	Bisexual	Seeds/ Pogonochore	May – September	
Sonchus oleraceus	Asteraceae	Herb	Eu-Sib-Medi-	Bisexual	Seeds/ Peterochore	December – April	
			IT			·	
Stipa capensis	Gramineae	Annual grass	SA-SM	Bisexual	Seeds/ Megasclerochore	April – December	
Frianthema portulacastrum	Aizoaceae	Subshrub	AM	Bisexual	Seeds, Cutting/ Auxochore	March – August	
	Actoraceae	Subchrach	тр	Picovual	Spiny hards/ Desmashere	May Sontombor	
Xanthium spinosum Invasive	Asteraceae	Subshrub	TR	Bisexual	Spiny heads/ Desmochore	May – September	
Argemone mexicana	Papaveraceae	Herb	AM	Bisexual	Seeds/ Desmochore	February –May	
Opuntia dillenii	Cactaceae	Shrub	AM	Bisexual	Vegetative parts, cutting	March – April	
Prosopis juliflora	Leguminosae	Tree	AM	Bisexual	Seeds/ Ballochore	March – May	

\* AM: American, SA: Saharo-Arabian, IT: Irano Turanian, EU: European, Cosm: Cosmopolitan, TR AF: Tropical African, MED: Mediterranean, Sib: Siberian, SM: Somali Masai, TR: Tropical.

The majority of the recorded alien species in the western region of Saudi Arabia belonged to the American and the Saharo-Arabian regions (8 species each). The Somali Masai region and the biregional Saharo-Arabian – Somali Masai are represented by 5 species each, while the tropical region was represented by 4 species. The Tropical African region and the biregional Saharo-Arabian – Irano Turanian were represented by 3 species each. It is worth noting that all the identified invasive alien species and two (half) of the identified casual species belonged to the American region.

Pearson's correlation analysis revealed a negative correlation ( $r^2 = -0.586$ , p = 0.001) between the density of native and alien spe-

cies recorded in the study area. Moreover, the ecological analysis of the identified alien species revealed that 9 species showed high frequencies along the study area namely *A. mexicana, Conocarpus erectus* L., *Datura innoxia* Mill., *Heliotropium curassavicum* L., *Lantana camara* L., *Nicotiana glauca* Graham, *O. dillenii, P. juliflora,* and *Xanthium spinosum* L. The other 5 species (*Amaranthus hybridus* L., *Cupressus sempervirens* L., *Rosmarinus officinalis* Spenn., *Sesuvium portulacastrum* (L.) L., and *T. portulacastrum*) showed lower frequencies. Therefore, further analyses regarding the distribution of the high-frequent species along different habitats were performed.

#### 3.2. Density of alien species in different habitats

In mountain habitats, O. dillenii showed the highest density (1722.2 individual hectare<sup>-1</sup>) followed by A. mexicana (955.6 individual hectare<sup>-1</sup>) and *D. innoxia* (11.1 individual hectare<sup>-1</sup>; Fig. 2). Similarly, O. dillenii dominated the protected area habitats with 1516.7 individual hectare<sup>-1</sup> followed by *N. glauca* (483.3 individual hectare<sup>-</sup> <sup>1</sup>). *N. glauca* plants were not observed in any other habitat. Moreover, *A. mexicana* and *C. erectus* were found in protected area habitats but with lower densities (66.7 and 16.7 individual hectare<sup>-1</sup>). In wadi (valley) habitats, P. juliflora showed the highest frequency (590.8 individual hectare<sup>-1</sup>) followed by *O. dillenii* (227.7 individual hectare<sup>-</sup> <sup>1</sup>). C. erectus and H. curassavicum were found in wadi habitats with 12.31 individual hectare<sup>-1</sup> (Fig. 2), while *A. mexicana* and *L. camara* showed 6.2 individual hectare<sup>-1</sup>. *D. innoxia* had the lowest frequency in wadi habitats (6.12 individual hectare<sup>-1</sup>). The highest number of unique alien species was observed in the farmland habitats as 8 out of the 9 high-frequent species were observed in farmlands. Similar to mountain and protected area habitats, O. dillenii showed the highest frequency (800 individual hectare<sup>-1</sup>) in the farmlands (Fig. 2). P. juliflora and C. erectus showed 181.82 and 121.2 individual hectare<sup>-1</sup>, respectively. The lowest frequency in farmlands was observed for *H. curassavicum* (12.12 individual hectare<sup>-1</sup>). Interestingly, *X. spinosum* plant was observed in farmlands with a frequency of 36.4 individual hectare<sup>-1</sup>. This plant was not recorded in any other habitat (Fig. 2). In ruderal habitats, only P. juliflora was recorded with a frequency of 1600 individual hectare<sup>-1</sup>. Furthermore, *P. juliflora* and C. erectus dominated the coastal area habitats with 1200 and 66.7 individual hectare<sup>-1</sup>, respectively (Fig. 2).

#### 3.3. Distribution of high-frequent alien species in different habitats

*A. mexicana* plants were mainly observed in mountain habitats (955.6 individual hectare<sup>-1</sup>). This species was also recorded in wadi, protected area, and farmland habitats (Fig. 3). The highest

frequency of C. erectus was recorded in farmland habitats (181.82 individual hectare<sup>-1</sup>) followed by coastal area, protected area, and wadi habitats. Nevertheless. C. erectus was not recorded in mountain or ruderal habitats. D. innoxia was recorded in 3 different habitats (mountains, wadis, and farmlands). D. innoxia showed lower frequencies as compared to other alien species in these habitats. H. curassavicum and L. camara were found in wadis and farmlands. N. glauca was found in protected areas only with a frequency of 483.3 individual hectare<sup>-1</sup>. O. dillenii was recorded in 4 different habitats (mountains, protected areas, wadis, and farmlands). Interestingly, O. dillenii showed high frequencies in all habitats where it was found. P. juliflora was also found in 4 different habitats (wadis, farmlands, ruderal, and coastal areas). The highest frequency of P. juliflora was found in ruderal habitats where it was the only recorded alien plant species. X. spinosum was recorded only in farmlands with relatively low frequency (36.4 individual hectare<sup>-1</sup>).

# 3.4. Variation in diversity indices and soil variables across different habitats

The results of the current study revealed that all the diversity indices (i.e., number of species, species richness, species evenness, Shannon index, and Simpson index) except species cover had significant variation across the studied habitats (Table 2). The highest number of species, species richness, and species evenness (11.56, 2.76, and 0.81, respectively) were recorded in farmland habitats. Furthermore, farmlands showed the highest Shannon index (0.85) while coastal areas showed the highest Simpson index (0.57). Unsurprisingly, the soil of farmlands was characterized by high OM contents. Contents of N and P didn't show variation among the studied habitats. Nevertheless, K, Mg, Mn, and Na showed significant variation across different habitats with coastal areas having the highest Mg and K values and the second highest Na values after ruderal areas.

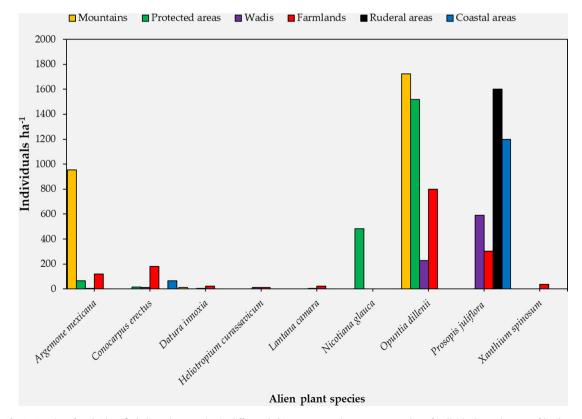


Fig. 2. Density of each identified alien plant species in different habitats measured as average number of individuals per hectare of land area.

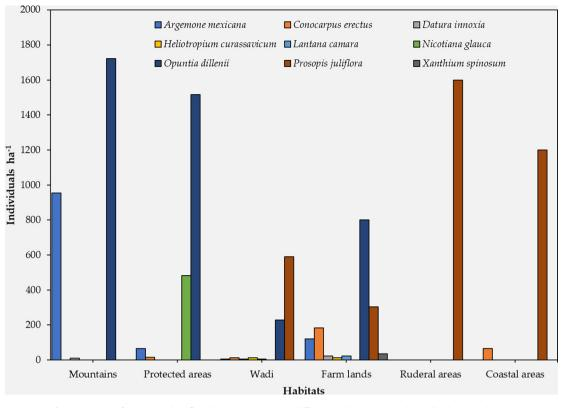


Fig. 3. The most frequently identified alien plant species in different habitats measured in individuals per hectare.

#### Table 2

One-way analysis of variance (ANOVA) of diversity indices and soil variables recorded in the different habitats examined within the study area.

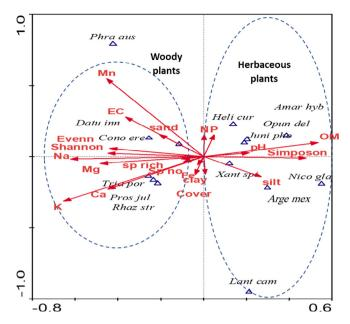
Habitats*	Mountains	Protected areas	Wadi	Farmlands	Ruderal areas	Coastal areas	F value	P value
No. of species	9.73 ± 0.78	<u>6.00 ± 0.78</u>	$8.00 \pm 0.60$	11.56 ± 1.03	7.00 ± 1.08	6.50 ± 0.50	4.618	0.001***
Species cover (m 100 m <sup>-1</sup> )	67.82 ± 16.49	70.88 ± 11.85	64.63 ± 8.81	58.33 ± 13.77	41.75 ± 14.59	114.50 ± 9.50	0.839	0.528
Species richness	2.38 ± 0.26	1.29 ± 0.26	1.92 ± 0.18	2.76 ± 0.27	1.70 ± 0.24	<u>1.16 ± 0.13</u>	3.836	0.005***
Species evenness	0.68 ± 0.07	$0.54 \pm 0.06$	0.72 ± 0.03	0.81 ± 0.04	0.74 ± 0.10	0.48 ± 0.08	2.667	0.032*
Shannon index (Ĥ)	$0.67 \pm 0.08$	$0.41 \pm 0.06$	$0.63 \pm 0.04$	0.85 ± 0.05	$0.60 \pm 0.06$	0.39 ± 0.05	4.741	0.001***
Simpson index (C)	$0.33 \pm 0.07$	$0.55 \pm 0.06$	$0.32 \pm 0.03$	<u>0.20 ± 0.04</u>	0.33 ± 0.09	0.57 ± 0.09	4.095	0.003**
рН	7.70 ± 0.09	7.74 ± 0.10	7.79 ± 0.05	7.62 ± 0.14	7.46 ± 0.19	7.35 ± 0.14	1.718	0.147
EC (ms $cm^{-1}$ )	<u>0.22 ± 0.05</u>	0.34 ± 0.19	$0.30 \pm 0.08$	$1.46 \pm 0.57$	1.47 ± 0.99	1.06 ± 0.22	3.603	0.007**
Sand (%)	55.17 ± 6.25	74.95 ± 2.92	72.35 ± 2.81	64.68 ± 6.22	76.34 ± 0.31	60.51 ± 3.89	2.737	0.029*
Clay (%)	15.14 ± 1.85	<u>9.32 ± 0.79</u>	11.49 ± 0.87	12.16 ± 1.49	10.91 ± 1.03	11.98 ± 1.96	1.830	0.123
Silt (%)	$29.69 \pm 4.76$	15.72 ± 2.30	16.16 ± 2.26	23.16 ± 4.90	<u>12.76 ± 0.85</u>	27.51 ± 1.93	2.754	0.028*
OM (%)	7.83 ± 1.12	9.17 ± 1.06	5.39 ± 0.59	10.29 ± 1.65	5.36 ± 1.12	$5.62 \pm 0.67$	3.752	0.006**
Ca (ppm)	14.65 ± 3.21	13.03 ± 1.72	<u>11.73 ± 1.61</u>	18.04 ± 2.90	26.53 ± 10.99	21.97 ± 0.00	2.172	0.071
K (ppm)	2.35 ± 0.52	2.74 ± 0.53	4.60 ± 0.70	6.96 ± 1.30	6.28 ± 1.74	9.12 ± 0.83	4.088	0.003**
Na (ppm)	11.57 ± 1.95	10.95 ± 0.70	10.58 ± 0.98	13.55 ± 2.11	26.02 ± 9.79	19.93 ± 0.00	4.110	0.003**
Fe (ppm)	0.23 ± 0.05	$0.12 \pm 0.04$	0.50 ± 0.19	0.39 ± 0.23	0.31 ± 0.15	0.08 ± 0.01	0.548	0.739
Mg (ppm)	<u>2.43 ± 0.54</u>	3.52 ± 0.33	$2.75 \pm 0.41$	5.33 ± 0.83	6.17 ± 1.57	7.03 ± 0.04	5.451	0.000***
Mn (ppm)	0.02 ± 0.00	$0.05 \pm 0.00$	$0.03 \pm 0.00$	0.03 ± 0.01	0.09 ± 0.07	0.08 ± 0.01	2.819	0.025*
N (ppt)	6.61 ± 0.96	3.99 ± 0.43	$4.62 \pm 0.62$	5.59 ± 1.21	7.69 ± 2.82	3.60 ± 0.50	1.437	0.226
P (ppt)	0.18 ± 0.05	$0.14 \pm 0.01$	$0.15 \pm 0.02$	$0.18 \pm 0.04$	0.25 ± 0.10	<u>0.12 ± 0.01</u>	0.740	0.597

<sup>\*</sup> EC: electrical conductivity, OM: organic matter content. Values are shown as means  $\pm$  standard error. Significance level is shown with stars as follows:  $P \le 0.001^{***}$ ,  $P \le 0.01^{**}$ 

3.5. Relationships between alien plant species, diversity indices, and soil variables

The relationships between alien plants distribution along the ordination axes and the soil variables were examined via CCA (Fig. 4). The results revealed that the distribution of *A. hybridus*, *H. curassavicum*, and *O. dillenii* was correlated with soil pH and OM content. Similarly, the distribution of *A. mexicana*, *N. glauca*,

and X. *spinosum* was correlated with silt content in the soil on the AX1 positive axis. On the other hand, the distribution of *C. erectus* and *D. innoxia* showed correlation with Mn content, EC, and sand content in the soil. The distribution of *P. juliflora* and *T. portulacastrum* showed correlation with the soil contents of K, Ca, and Mn on the AX1 negative axis. Nevertheless, the distribution of *H. curassavicum* showed correlation with soil contents of N and P (Fig. 4).



**Fig. 4.** A biplot showing the correlation between distribution of the alien species and the significant soil variables based on the canonical correspondence analysis (CCA) ordination. Plant scientific names are shown as the first 4 letters of genus and the first 3 letters of the species.

#### 4. Discussion

According to Collenette (1999), the Saudi Arabian flora includes 2250 species belonging to 835 genera and about 142 families, of them 147 species are "endemic", 721 species are "endangered", and 22 species are "completely extinct". In the current study, 52 alien plant species that related to 50 different genera and 25 plant families were recorded in the western region of Saudi Arabia, representing 2.3 %, 6.0 %, and 17.6 % of total species, genera, and families in the flora of Saudi Arabia, respectively. In United Arab Emirates, 8 alien pant species were recorded (Soorae et al., 2015). In Oman, 111 alien plant species were identified, of them 77 species are naturalized (Patzelt et al., 2022). In the Middle East region, 136 alien species were recorded in Egypt (Shaltout et al., 2016), 60 species in Tunisia, and 143 species in Algeria (Vilà et al., 1999). These results shows that the western region of Saudi Arabia has an average occurrences of alien species introduction. Alfarhan et al. (2021) stated that the southwestern region of Saudi Arabia is the most affected area in terms of invasive infestations. Similarly, Al-Baha region was among the most affected areas by invasive alien species in Saudi Arabia (Aljeddani et al., 2021). The analysis of life forms of the identified alien species revealed that they were mainly annual herbs, subshrubs, and shrubs. In general, alien shrub and tree species have higher potential to survive and spread comparing to other life forms (Shaltout et al., 2016). Most of the alien plant species identified in the western region of Saudi Arabia belong to the American and the Saharo-Arabian regions. This could be due to the active trade and transportation activities happen from these regions via the Red Sea. Moreover, imported crop seeds e.g., wheat and some plants introduced for afforestation, ornamental and shading e.g., Prosopis sp., Conocarpus sp. etc. could be polluted with strange seeds.

The results of the current study showed a negative correlation between the density of alien and native species and that only 9 alien species had high frequencies in the study area. In 2016, *A. mexicana*, *N. glauca*, *O. dillenii*, and *P. juliflora* were classified as dangerous invasive alien species in Saudi Arabia (Thomas et al., 2016). In the current study, *A. mexicana* was found mainly in mountain

habitats. Previous results showed that A. ochroleuca and A. mexicana are alien species that found in Saudi Arabia at high altitude areas and not found below the heights of 1500 m a.s.l. (Thomas et al., 2016, Alfarhan et al., 2021). The results of the current study reported the presence of *N. glauca* in the protected areas only. This could be an indicator of the potential control over the spread of this plant as an invasive species. In principle, P. juliflora was introduced to Saudi Arabia as a part of one of the Ministry of Agriculture's afforestation programs. In the current study, P. juliflora was found in all the studied habitats except mountains and protected areas. This could be attributed to the efforts made to remove the plant from the urban areas; however, it continues to spread in natural habitats in addition to its persistent usage as a shade tree in the suburban areas. Such infestations were also reported from different parts of Africa (Berhanu and Tesfaye, 2006). Furthermore, P. *iuliflora* in Saudi Arabia is usually found in lower altitudes (less than 200 m). The poor performance of this plant at high altitudes could be attributed mainly to its inability to withstand the sudden changes in climate e.g. low temperatures, fogs, extreme humidity, and frosts (Tomas et al., 2010). The results of the current study showed that P. juliflora was not present in mountain habitats. On the other hand, P. juliflora was the only alien invasive plant species identified in the ruderal areas in the current study in a clear indication of its ability to survive under harsh conditions and the highly competitive characteristics of this plant.

The CCA results approved the correlation between the distribution of P. juliflora and the soil contents of K, Ca, and Mn. The results of the current study revealed an important and unique phenomenon in most wadis of western region (e.g., wadi Rabegh) which were invaded by P. juliflora. This tree is more abundant in wadis and its invasions cover a large area of the cultivated farms in the wadis by changing its growth habit from erect trees into a prostrate shrub extending its vegetative shoot parts and covering the soil surface as a tangle mat, and thus prevent any farming operations. Moreover, it produces thousands of active germinating seeds. The removal of this plant via cutting is not solving the problem due to its active ability to regrow after a short time. This will cause several problems in cultivated farms and deplete the ground water; therefore, converting the cultivated farms into abandoned areas. In addition, the same phenomena were noted in Farsan Islands, located at southwest of Saudi Arabia in Red Sea, as the vegetation composition was changed after replacing many wild plants by this invasive tree.

O. dillenii was the most abundant alien species in the studied area. It was found in all habitats except ruderal and coastal areas. *Opuntia* spp. could be found in all communities at various altitudes, particularly at heights between 800 and 2200 m (Thomas et al., 2016). The results of CCA coordination analysis in the current study revealed that the distribution of O. dillenii correlated with soil pH and OM content. The results of the current study recorded an important phenomenon about Opuntia spp. that cause several dangerous problems by their invasions into the rose farms in Taif region (with high economic values in Saudi Arabia). After removal of these plants, several thousands of small vegetative parts which have active ability for regeneration again in few days remain in the soil, and therefore may convert the rose farms into abandoned areas with lower productivity. In addition, Opuntia spp. invade the protected areas e.g., Rida escarpment (that has many rare, endangered, and endemic species) and within few years, this plant is expected to replace the majority of wild plant species at different habitats leading to potential loss of diversity in these unique protected areas. On the other hand, the distribution of N. glauca correlated with the silt content in the soil. As one of the threaten invasive plant species, and due to the existence in protected areas only, N. glauca should get more attention to increase the control among its spread that could negatively affect the biodiversity in

these areas that planned, in principle, to protect local biodiversity and natural habitats.

#### 5. Conclusions

Alien and invasive plant species threaten the local biodiversity in several countries. In Saudi Arabia, the western region is exposed to frequent introduction of alien species because of the continuous trade and transportation activities along the Red Sea coast. The results of the current study identified 52 alien plant species with the identification of 3 invasive, 45 naturalized, and 4 casual species in the western region of Saudi Arabia and showed the most dangerous species among them and examined their distribution in different habitats. A. mexicana, O. dillenii, and P. juliflora were identified in the current study as invasive species. Their presence showed a negative correlation with the presence of other native species. The results of the current study will significantly help in reshaping the strategic plants with the aim of conserving biodiversity and combat the spread of alien species. Further studies are surely needed to examine the potential impacts of the identified alien plant species (especially the invasive ones) on the associated plant communities in terms of floristic structure and vegetation of the invaded habitats.

#### Funding

This scientific paper contains studies and research results supported by King Abdulaziz City for Science and Technology Grant No. (1-18-01-001-0076).

#### **Declaration of Competing Interest**

The authors declare that they have no known competing financial interests or personal relationships that could have appeared to influence the work reported in this paper.

#### Appendix A. Supplementary material

Supplementary data to this article can be found online at https://doi.org/10.1016/j.jksus.2022.102496.

#### References

- Al-Abbasi, T., Al-Farhan, A., Al-Khulaidi, A., et al., 2010. Important plant areas in the Arabian Peninsula. Edinb. J. Bot. 67 (1), 25–35.
- Al-Aklabi, A., Al-Khulaidi, A.W., Hussain, A., et al., 2016. Main vegetation types and plant species diversity along an altitudinal gradient of Al Baha region. Saudi Arabia. Saudi J. Biol. Sci. 23 (6), 687–697. https://doi.org/10.1016/j. sjbs.2016.02.007.
- Alfarhan, A.H., Thomas, J., Rajakrishnan, R., 2021. Impact Assessment and Management of Invasive Species in Plant Diversity Centers and Agriculture Fields of Saudi Arabia. In: Pullaiah, T., Ielmini, M.R. (Eds.), Invasive Alien Species: Observations and Issues From Around the World. Wiley & Sons Ltd., NJ, USA, John, pp. 207–225.
- Alharthi, A.S., Abd-ElGawad, A.M., Assaeed, A.M., 2021. Influence of the invasive shrub Nicotiana glauca Graham on the plant seed bank in various locations in Taif region, western of Saudi Arabia. Saudi J. Biol. Sci. 28 (1), 360–370. https:// doi.org/10.1016/j.sjbs.2020.10.014.
- Aljeddani, G., Al-Harbi, N., Al-Qahtani, S., et al., 2021. Inventory of some introduced and invasive plant species in some governorates of the Kingdom of Saudi Arabia. Appl. Ecol. Environ. Res. 19 (6), 4373–4388.
- Allen, S.E., 1989. Chemical analysis of ecological materials. Blackwell Scientific, Oxford.
- AlNafie, A.H., 2008. Phytogeography of Saudi Arabia. Saudi J. Biol. Sci. 15 (1), 159– 176.
- Al-Namazi, A.A., Al-Khulaidi, A.W.A., Algarni, S., et al., 2021. Natural plant species inventory of hotspot areas in Arabian Peninsula: Southwest Al-Baha region. Saudi Arabia. Saudi J. Biol. Sci. 28 (6), 3309–3324. https://doi.org/10.1016/j. sjbs.2021.02.076.

- Al-Robai, S.A., Howladar, S.M., Mohamed, H.A., et al., 2018. Cylindropuntia rosea (DC.) Backeb, (Cactaceae): a new generic alien record in the flora of Saudi Arabia. J. Asia-Pacific Biodiversity 11 (2), 320–323. https://doi.org/10.1016/ j.japb.2018.04.001.
- Al-Sodany, Y.M., Al-Juaid, N.S., Kahil, A., 2016. Ecology of invasive species in Saudi Arabia, *Calotropis procera* (Ait.) WT Ait.: floristic composition and associated plant communities. Int. J. Ecotoxicol. Ecobiol. 1 (3), 127–140.
- Bellard, C., Cassey, P., Blackburn, T.M., 2016. Alien species as a driver of recent extinctions. Biol. Lett. 12 (2), 20150623. https://doi.org/10.1098/ rsbl.2015.0623.
- Berhanu, A., Tesfaye, G., 2006. The *Prosopis* dilemma, impacts on dryland biodiversity and some controlling methods. J. Drylands 1 (2), 158–164.
- CBD, 2022. Convention on Biological Diversity, Programme of Work on Invasive Alien Species. Retrieved 06.03.2022, from https://www.cbd.int/invasive/.
- Chaudhary, H., 1999-2001. Flora of Kingdom of Saudi Arabia vol. I, II and III. Riyadh, Saudi Arabia, Ministry of Agriculture and Water, National Herbarium, National and Water Research Center.
- Collenette, S., 1985. An illustrated guide to the flowers of Saudi Arabia. Scorpion publishing Ltd, Riyadh.
- Collenette, S., 1998. A Checklist of Botanical Species in Saudi Arabia. West Sussex (UK), International Asclepiad Society.
- Collenette, S., 1999. Wildflowers of Saudi Arabia. National Commission for Wildlife Conservation and Development (NCWCD), Riyadh.
- Dansereau, P., Lems, K., 1957. The grading of dispersal types in plant communities and their ecological significance. Institut Botanique de L'Université deMontréal. 71, 1–52.
- Ellenberg, D., Mueller-Dombois, D., 1974. Aims and methods of vegetation ecology. Wiley, New York.
- El-Sheikh, M.A., Thomas, J., Alatar, A.A., et al., 2013. Vegetation of Thumamah Nature Park: a managed arid land site in Saudi Arabia. Rendiconti Lincei. 24 (4), 349–367. https://doi.org/10.1007/s12210-013-0246-0.
- Hobohm, C., M. Janišová, J. Jansen, et al., 2014. Biogeography of endemic vascular plants–overview. Endemism in vascular plants. Switzerland, Springer Nature: 85-163.
- Kent, M., 2012. Vegetation description and data analysis: a practical approach. UK, John Wiley & Sons Ltd., Oxford.
- Kowarik, I., Pyšek, P., 2012. The first steps towards unifying concepts in invasion ecology were made one hundred years ago: revisiting the work of the Swiss botanist Albert Thellung. Divers. Distrib. 18 (12), 1243–1252. https://doi.org/ 10.1111/ddi.12009.
- Mačić, V., Albano, P.G., Almpanidou, V., et al., 2018. Biological invasions in conservation planning: a global systematic review. Front. Mar. Sci. 5. https:// doi.org/10.3389/fmars.2018.00178.
- Magurran, A.E., 1988. Ecological diversity and its measurement. Princeton University Press.
- Magurran, A.E., 2003. Measuring biological diversity. John Wiley & Sons.
- Patzelt, A., Pyšek, P., Pergl, J., et al., 2022. Alien flora of Oman: invasion status, taxonomic composition, habitats, origin, and pathways of introduction. Biol. Invasions. https://doi.org/10.1007/s10530-021-02711-4.

Pielou, E.C., 1975. Ecological diversity.

- Richardson, D.M., Pyšek, P., Rejmánek, M., et al., 2000. Naturalization and invasion of alien plants: concepts and definitions. Divers. Distrib. 6 (2), 93–107. https:// doi.org/10.1046/j.1472-4642.2000.00083.x.
- Shaltout, K.H., Hosni, H.A., El-Kady, H.F., et al., 2016. Composition and pattern of alien species in the Egyptian flora. Flora - Morphology, Distribution, Functional Ecology of Plants. 222, 104–110. https://doi.org/10.1016/j.flora.2016.04.001.
- Soorae, P., Javed, S., Al Dhaheri, S., et al., 2015. Alien species recorded in the United Arab Emirates: an initial list of terrestrial and freshwater species. J. Threatened Taxa 7 (12), 7910–7921. https://doi.org/10.11609/JoTT.04352.7910-21.
- Ter Braak, C. J. and P. Smilauer, 2002. CANOCO reference manual and CanoDraw for Windows user's guide: software for canonical community ordination (version 4.5), http://www.canoco.com.
- Thomas, J., El-Sheikh, M.A., Alfarhan, A.H., et al., 2016. Impact of alien invasive species on habitats and species richness in Saudi Arabia. J. Arid Environ. 127, 53–65. https://doi.org/10.1016/j.jaridenv.2015.10.009.
- Thomas, J., El-Sheikh, M.A., Alatar, A.A., 2017. Endemics and endangered species in the biodiversity hotspot of the Shada Mountains, Saudi Arabia. J. Arid Land 9 (1), 109–121.
- Tomas, J., Al-Farhan, A.H., Sivadasan, M., et al., 2010. Floristic composition of the Farasan Archipelago in Southern Red Sea and its affinities to phytogeographical regions. Arab Gulf J. Sci. Res. 28 (2), 79–90.
- Vilà, M., Basnou, C., Pyšek, P., et al., 2010. How well do we understand the impacts of alien species on ecosystem services? A pan-European, cross-taxa assessment. Front. Ecol. Environ. 8 (3), 135–144. https://doi.org/10.1890/080083.
- Vilà, M., Hulme, P.E., 2017. Non-native Species, Ecosystem Services, and Human Well-Being. In: Vilà, M., Hulme, P.E. (Eds.), Impact of Biological Invasions on Ecosystem Services. Springer International Publishing, Cham, pp. 1–14.
- Vilà, M., Meggaro, Y., Weber, E., 1999. Preliminary analysis of the naturalized flora of northern Africa. Orsis: organismes i sistemes. 14, 9–20.
- Yair, Y., Goldwasser, Y., Sibony, M., et al., 2020. Differential germination and growth response to temperature of three *Ambrosia* Weed Species–Implications for future spread. Front. Agronomy 2. https://doi.org/10.3389/fagro.2020.573860.
- Zohary, M., 1973. Geobotanical foundations of the Middle East. Swets & Zeitlinger, Lisse, Netherlands.