Contents lists available at ScienceDirect

# Journal of King Saud University – Science

journal homepage: www.sciencedirect.com

# Original article

# Factors in critical management practices for construction projects waste predictors to C&DW minimization and maximization

Ahsan Nawaz<sup>a</sup>, Jian Chen<sup>b</sup>, Xing Su<sup>a,c,\*</sup>

<sup>a</sup> College of Civil Engineering & Architecture, Zhejiang University, Hangzhou, China
<sup>b</sup> Architectural Design & Research Institute of Zhejiang University Co. Ltd, China
<sup>c</sup> Center of Balance Architecture, Zhejiang University, Hangzhou, China

#### ARTICLE INFO

Article history: Received 20 October 2022 Revised 28 November 2022 Accepted 14 December 2022 Available online 21 December 2022

Keywords: Construction waste Waste minimization factors Waste maximization factors Critical management practices Pakistan construction industry

#### ABSTRACT

There has been a significant increase in the amount of construction and demolition waste (C&DW) produced over the past few decades, posing challenges to the construction industry and endangering environmental and sustainable development. Therefore, the present study is conducted with an objective to determine the association among factors in critical management practices that contribute in waste maximization and minimization in construction projects. A cross-sectional survey was conducted using a structured questionnaire. The population of this study comprised of project managers, field engineers, consultants, civil engineers, working in the construction industry in Pakistan. The 'confirmatory factor analysis' (CFA) was applied to validate the measurement model, based on five latent factors and 27 observed variables for construction waste maximization (case study- I), and five latent factors and 28 observed variables for construction waste minimization (case study- II). The Cronbach's alpha value < 0.05 was set to determine the association among factors. The results demonstrated a significant correlation between each of the five parameters connected to construction waste maximization and minimization. The results of the study concluded that critical management practices such as contract management, materials logistics management, materials reuse, waste segregation, and onsite practices are strongly correlated with each other and are contributing factors in the minimizing the waste in the construction sites. The study is novel in terms of identifying the contributing factors in construction waste maximization and minimization, as well as determining the relationship among these factors. The study carries some important practical implications in terms of illustrating the two proposed models on factors influencing to construction waste minimization and maximization.

© 2022 The Author(s). Published by Elsevier B.V. on behalf of King Saud University. This is an open access article under the CC BY-NC-ND license (http://creativecommons.org/licenses/by-nc-nd/4.0/).

#### 1. Introduction

Waste is a type of loss that occurs during the construction process and adds no value to the project while incurring direct and indirect expenditures (Formoso, 1999; Begum et al., 2006; Lau et al., 2008). Based on the cost-effectiveness of waste management, construction waste is divided into two major categories: "natural or inevitable" waste and "prospective or avoidable" waste. Regard-

\* Corresponding author.

Peer review under responsibility of King Saud University.



Production and hosting by Elsevier

less of the project type, natural waste is the most common kind of waste. For instance, 1.91 percent of private commercial projects employ natural waste for reinforcement due to cost-cutting (Ulubeyli et al., 2017), therefore the expense of cutting back is higher than the price of saving up (Formoso, 1999). Products with wider discrepancies between maximum and minimal waste levels will cost more to produce than they will to save (Ulubeyli et al., 2017).

Products that have a large margin to reduce the difference between the maximum and minimum levels of waste are categorized as prospective or avoidable waste (Nagapan et al., 2012). On the other hand, structure and finishing wastes are two types of physical waste. Materials used in structural works, such as concrete, steel, and bricks, produce structure waste. Finishing waste is found in materials such as mosaics, cement, tiles, and paint that are used to complete projects (Poon et al., 2001). Waste is caused by a variety of circumstances, including 'improper handling',

https://doi.org/10.1016/j.jksus.2022.102512

1018-3647/© 2022 The Author(s). Published by Elsevier B.V. on behalf of King Saud University. This is an open access article under the CC BY-NC-ND license (http://creativecommons.org/licenses/by-nc-nd/4.0/).





*E-mail addresses:* ahsanklasra@zju.edu.cn, ahsanklasra@gmail.com (A. Nawaz), xsu@zju.edu.cn (X. Su).

'transportation and procurement problems', 'design modifications', 'improper storage', 'inadequate labor skills', and 'subcontracting agreements'. Chen et al., (2002) reported the significance of worker behavior and skills in waste creation. Similar results have been obtained for the Palestinian construction industry, demonstrating the importance of worker conduct with regard to waste control because most waste is produced as a result of worker negligence and incompetence (Al-Sari et al., 2012). Many avoidable wastes are nevertheless subject to employee commitment even in the absence of an appropriate management and compensation framework (Kulatunga et al., 2006). The worker's conduct, commitment, and collectivism toward waste reduction were recognized as three significant characteristics. A group-based 'Incentive Reward Program' (IRP) may cut waste considerably (Chen et al., 2002). Finally, the kind of subcontracting agreements has an impact on the waste creation rate. According to the findings, the most wasteful subcontracting arrangement is labor only (L-O), while direct labor (D-L) has medium waste and labor plus material (L-M) has the least waste (Craven et al., 1994; Al-Hajj & Hamani, 2011; Bekr, 2014). In addition, unpackaged supplies, damaged while delivery, and poor packaging and supplies are all examples of improper material handling, which is a significant source of waste (Craven et al., 1994; Al-Hajj; Bekr, 2014; & Hamani, 2011). Purchase and procurement techniques, such as improper ordering and transportation, may lead to waste (Al-Hajj and Hamani, 2011). Other factors include items that do not meet standards and a lack of a competent procurement strategy (Bossink and Brouwers, 1996). Moreover, design modifications have also been noted as a significant cause of construction waste (Bekr, 2014). Waste may happen if supplies are replaced and then returned after the contractor has already purchased them in accordance with the original plan. Furthermore, if the building has already been constructed, any design modifications would be wasteful because they would require the removal or demolition of the current components. Additionally, improper and ineffective storage, such as storing cement in a moist or humid environment, is a significant cause of waste (Bekr, 2014; Bossink & Brouwers, 1996; & Enshassi, 1996). John and Itodo (2013) asserted that improper material stacking results in waste. Construction waste management practices are extremely beneficial in maintaining a construction environment that is environmentally friendly (Ali et al., 2019). Many studies have been conducted to highlight various waste management practices that could be applied in construction projects (Zia et al., 2022; Zia and Khan, 2021). According to these studies, general waste management practices for the construction industry may be divided into five categories known as the 5Rs: "recover, reduce, reuse, recycle, and dispose". Construction waste (CW) recycling is recommended in a few states of the United States of America (USA) and the European Union (EU) where concrete supplies are few. A strategy was developed, as well as various concrete plans for recycling and sorting (Wang et al., 2019).

Recycling is now the most environmentally benign method of treatment in terms of overall global warming potential (de Magalhães et al., 2017; Dinesh et al., 2017; Ulubeyli et al., 2017). Recycling is a relatively recent practice in several European Union (EU) nations (Wang et al., 2019; Zheng et al., 2017). On the other hand, other researchers claim that waste management solutions may be categorized as the 3Rs, which include reuse, reduction, and recycling. Furthermore, the construction industry is considered as a major source of greenhouse gas emissions (Jain, 2021). Each year, it is anticipated that the worldwide construction sector will use '25 %' of wood and '40 %' of raw stone, gravel, and sand (Guerra et al., 2020). Almost '50-60 %' of construction expenditures are attributed to material costs alone, while 9 % of all materials purchased are wasted (Kolaventi et al., 2019). Together with the advantages of urbanization, vast infrastructure, and rebuilding, construction projects have led to an alarming rise in the production

of construction and demolition trash in recent years (Jain, 2021). If construction waste (CW) is not properly managed, it has a substantial detrimental impact on the environment, resulting in severe air pollution with higher levels of particulate matter and aerosols, due to a lack of disposal sites and commodities such as aggregates (Kolaventi et al., 2018). Based on the above discussion the study aims at identifying the factors that contribute in maximizing and minimizing the construction waste. It also aims at determining the relationship, if any, among these factors in the maximization and minimization of construction waste. However, in the present study, different concepts and factors are incorporated in order to evaluate the elements responsible for waste maximization and minimization. Based on which, a theoretical framework of the present study is presented in the Fig. 1.

#### 2. Research methodology

This study has chosen to follow the positivist research philosophy for a variety of reasons. The first is that the researcher has kept his independence from the research sample. Furthermore, the procedures used in this investigation are measurable; for instance, the data may be approximated and reproduced by future researchers. Aside from that, previous studies on the subject issue have used the same approach, which might be another reason to accept positivism. This will undoubtedly aid in addressing the research question and allowing the study to achieve greater generality. The population of this study comprised of project managers, field engineers, consultants, civil engineers, working in the construction industry in Pakistan. Using a non-probability sampling, the research has adopted convenient sampling to collect the data from the participants from bigger cities in Pakistan, such as Karachi, Lahore, Islamabad, Faisalabad, and Peshawar. The reason to select these cities include that they are recognised to have the most complex and dominating systems (Nawaz et al., 2019).

The selection of these places provides an adequate orientation for data gathering and encompasses the waste parts of the construction sector throughout several metropolitan cities. The data collection approach used in this study was a survey. A questionnaire was used to conduct the survey. The instrument for this study comprised of three parts (A B & C). Part A asked about demographic information like job title, working experience, and type of project. The part B of the questionnaire comprised of five subscales having 27 items against five latent factors, measuring factors that contribute construction waste maximization (as shown in Table 1) and this explains the CASE-1 in the analysis section. The part C contained 28 items under five latent factors related to minimizing construction waste (as shown in Table 2) which explains the CASE-2 in the analysis section. A research instrument for this study was developed using 55 items that were carefully identified based on a thorough review of the literature on the construction waste management.

The survey tool was used to more thoroughly assess experts' opinions on the factors that can contribute in maximizing and minimizing the waste in construction projects. The five factors related to construction waste maximization, such as design (4 items), storage (4 items), worker/equipment (5 items), on-site material management (10 items), and materials handling and transportation (4 items), containing 27 items were used to collect data on part B of the questionnaire. The part C of the questionnaire contained five factors and 28 items such as; contract related management (5 items), materials logistics (5 items), material reuse (8 items), waste segregation (5 items), and onsite practices (5 items).

We chose to utilize a structured questionnaire because it has numerous benefits over an unstructured one, including being particularly simple and flexible to obvious responses (Darby, 2007). In

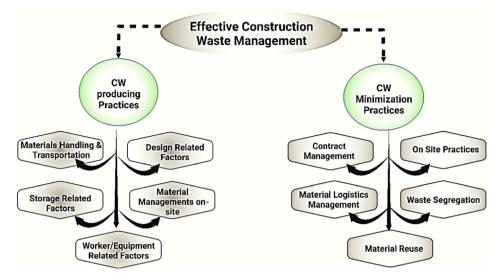


Fig. 1. Research framework (Source-Autor's).

Table 1Demographic information of the respondents.

	Frequency	Percentage
Job Title		
Field Engineer	72	20.6
Civil Engineer	197	56.3
Consultant	49	14.0
Project Manager	32	9.1
Total	350	100.0
Experience in Years		
<5	20	5.7
05-09	192	54.9
10-20	111	31.7
>20	27	7.7
Total	350	100.0
Type of Project		
Buildings	80	22.9
Infrastructure	134	38.3
Motorways and Highways	124	35.4
Dams and bridges	12	3.4
Total	350	100.0
Metropolitan Sites		
Karachi	114	32.8
Lahore	97	27.7
Islamabad	51	14.6
Faisalabad	40	11.4
Peshawar	48	13.7
	350	100.0

comparison to unstructured questions, the structured inquiry format which incorporates replies to structured queries often yields more trustworthy results. Before distributing the research questionnaire, pilot survey were carried out with specialists to determine the viability and improvement of the study design and questionnaire items. The pre and pilot testing was also done in order to see the reliability and validity of the questionnaire. After thoroughly review, the experts recommended the latent variables for questionnaire after some revisions. The revisions were incorporated. One aspect of initiating the pre and pilot testing was to check the suitability of the questionnaire and get it validated (WRAP, 2007; Ayuso Sanchez et al., 2018). The researchers demonstrate the pilot testing with an average completion time of 10-15 min, randomly selecting 10 respondents from 10 distinct construction sites. After gathering the data, we questioned the respondents about the applicability of the suggested questionnaire and eliminated any unsuitable questions to complete the data collection. In total, 500 questionnaires were distributed among the project managers, field engineers, consultants, civil engineers, working in the construction industry in Pakistan that volunteered to participate. Of the 500 questionnaires distributed among participants, 350 participants retuned the questionnaire with a 70 % response rate of the survey.

We used statistics, such as frequency and 'percentage', 'mean', and 'standard deviation (SD)'. The Cronbach alpha was used to measure the internal reliability of the questionnaire. The Cronbach alpha 0.817 for 27 items (Part-B) 0.849 for 28 items (Part-C) showed a good reliability of the scale. Additionally, we used 'confirmatory factor analysis (CFA)' to test the measurement model, which was based on five latent factors and 28 observed variables for construction waste minimization and five factors and 27 observed variables for construction waste maximization (see Table 2). To estimate the parameters and assess the convergent and discriminant validity, this model was utilized. To identify the average deviation from the indicators, the studies suggested to examine the convergent validity of latent variables > 0.5 and the individual reliability > 0.7 (Arpaci et al., 2019). When the null hypothesis is rejected, p value < 0.05 is an acceptable level (Lin and Chang, 2011). It is an authentic multivariate strategy that enables researchers to assess a model's impacts (Bilal et al., 2020). We performed the analysis using AMOS software. The alpha value set at < 0.05.

The Table 1 presents the demographic information of the respondents. The majority of the respondents 197 (56.3 %) were civil engineer, 72 (20.6 %) were field engineer. The most 192 (54.9 %) of the respondents had 05 to 09 years of experience, followed by 111 (31.7 %) had 10–20 years working experience. The most 134 (38.3 %) of the project in our sample was relating to infrastructure, 124 (35.4 %) were relating to motorways and highways and 80 (22.9 %) were relating to construction of buildings. The data for this study was collected from 350 different construction sites from five major cities of Pakistan e.g., 114 (32.8 %) construction sites were in Karachi, 97 (27.7 %) in Lahore, and 51 (14.6 %) in Islamabad (as shown in Table 3).

The five latent variables and 28 constructs used in the sub-scale of construction waste management are given in the Table 3. All these constructs and items identified after reviewing the relevant literature and validated from the experts.

Items under five constructs on construction waste maximization.

Construct	Items	Measure	Sources
Design related factors	DF1	'Changing design frequently'	(Al-Hajj and Hamani, 2011; Al-Sari et al., 2012; Bekr,
	DF2	'Minimizing design & detailing complexity'	2014; Chen et al., 2002; John and Itodo, 2013; Kulatunga
	DF3	'Avoiding the selection of low-quality material'	et al., 2006; Nagapan et al., 2012; Poon et al., 2001; Yusof
	DF4	'Avoiding unclear specification'	et al., 2017)
Storage related factors	SF1	'Avoid inappropriate storage that lead to damage and deterioration'	
	SF2	'Avoid inappropriate storage that lead to deterioration'	
	SF3	'Avoid material storage from point of application'	
	SF4	'Avoid excessive material storage that has no use in the project'	
Worker/Equipment related factors	EF1	'Lack of experience or untrained workers	
	EF2	Worker exhausted Due to too much overtime (Time pressure)'	
	EF3	'Equipment failure'	
	EF4	'Rework (e.g. due to use of wrong material, poor	
		workmanship)'	
	EF5	'Use of incorrect material requiring replacement'	
Material Management On-Site	MM1	'Damage of materials on site'	
	MM2	'Poor site management and supervision	
	MM3	Manufacturing defects'	
	MM4	'Packaging defects'	
	MM5	'Lack of environmental awareness'	
	MM6	'Theft and vandalism'	
	MM7	'Inadequate control on construction materials in site'	
	MM8	'Lack of onsite material control'	
	MM9	'Lack of waste management plan'	
	MM10	'Waste from cutting uneconomical shapes'	
Materials Handling & Transportation	MH1	'Wrong handling of materials'	
	MH2	'Accidents during handling and transportation'	
	MH3	'Damage of materials during handling and transportation'	
	MH4	'Poor shipping and control on construction materials	
		handling & transportation'	

# 3. Findings

The section 3.1 presents the findings of the analysis conducted on the variables related to construction waste maximization (as presented in case study 1). The findings on variables related to construction waste minimization presented in case study II (as shown in 3.2).

# 3.1. Case study i

The Fig. 2 presents the initial model using confirmatory factor analysis approach. The five latent variables are relating to design, storage, workers/equipment, material management on-site, and factors related to materials handling and transportation. The each item loading on factor related to design ranges from 0.55 to 0.70 that is higher than the minimum accepted loading level of 0.50. Similarly, the loadings on factors related to storage, worker/equipment, and materials handling & transportation, are also above 0.5 that indicates that these items strongly define the factors on which they are loaded. However, of the 10 items related to onsite material management, 05 items value are<0.05 that indicate that these items, such as 'damage of materials on site', 'poor site management and supervision', 'manufacturing defects', are not strongly defining the main construct.

Table 4 indicates the covariance values of initial model. The p-value of all these covariance found significant, indicating that design related factors are strongly correlated with storage related factors (r = 0.529, S.E = 0.055, CR = 9.099, P= <0.05), worker/equipment related factors (r = 0.522, S.E = 0.056, CR = 6.552, P= <0.05), on-site material management (r = 0.204, S.E = 0.029, CR = 5.265, P= <0.05), and materials handling & transportation. Similarly, the other factors such as storage related factors, worker/equipment

related factors, on-site material management, and materials handling and transportation factors are strongly correlated with each other's (as shown in Table 4).

The values of various initial model fit indices (as shown in Table 5) are not well-within the standard range of model goodness of fit indices. This proves non-significance correlation of the actual and observed model. The Tucker- Lewis Index (TLI) is the comparison of the proposed and measured model for the different values of the chi-square. The "Comparative Fit Index" (CFI) value is used to find the correct model for the inconsistency between the data set and the hypothesized values. It helps in arranging the sample size for the chi square between the fit and normal index model. The first point in the table is the absolute fit indicates how well the data is represented by the researcher. The data is analyzed by CMIN/DF which is basically a chi square divided by the degree of freedom. "Root Mean Square Error" of Approximation (RMESA) is a most commonly applied method which is used to correct the tendency of the Chi-square value. "The Goodness of Fit Index" (GFI) is a measurement between the hypothesized model and the covariance of the data set. The "Adjusted Goodness of Fit Index (AGFI)" corrects the values of the "goodness index GFI". A GFI value is disturbed by the latent or uncommon variables. The Parsimony Goodness-of-Fit Index (PGFI) value is 0.546 that is above the acceptable value of > 0.5 test support the model which is simply an advancement of the goodness model index. These different tests help in the estimation of different variables of the data set. The overall values (as shown in Table 5) suggest that the model does not fit in the standard model fit indices. Therefore, the revised model with improved model goodness of fit indices is presented in the Fig. 3.

The Fig. 3 presents the revised model using confirmatory factor analysis approach. The five latent variables are relating to design,

Items under five constructs on construction waste minimization.

Construct	Items	s Measure	Sources
"Contract	CM1 'Waste target set for sub-trades'		(Hwang & Yeo, 2011; John & Itodo, 2013; Nagapan et al., 2012; Rakib
Management"	CM2	'Recycling target to be set for every project'	et al., 2021; Spišáková et al., 2021)
	CM3	'Follow the project drawings/designs'	
	CM4	'Ensure fewer design changes during construction'	
	CM5	'Making sub-contractors responsible for waste disposal'	
"Materials Logistic	ML1	'Use of safe materials storage facilities	
Management"	ML2	Prevention of over ordering'	
	ML3	'Prevention of double handling of materials/Logistic	
		management to prevent double handling'	
	ML4	'Adequate site access for materials delivery and movement'	
	ML5	'Central areas for cutting and storage'	
"Materials Reuse"	MR1	'Detect the construction activities that can admit reusable	
		materials from the construction'	
	MR2	'Use of reclaimed materials'	
	MR3	'Reuse of off-cuts materials (such as wood)'	
	MR4	'Use of demolition and excavation materials for landscape'	
	MR5	'Sorting and reuse/recycling of waste'	
	MR6	'Reuse material scraps from cutting stock-length material into	
		shorter pieces'	
	MR7	'Soil remains to be used on the same site'	
	MR8	'Maximization of on-site reuse of materials'	
"Waste Segregation"	MS1	'Preventing waste mixture with soil'	
	MS2	'Providing bins for collecting wastes for each sub-contractor'	
	MS3	'Dedicated space for sorting of waste'	
	MS4	'Setting up temporary bins at each construction zone'	
	MS5	'Provision of waste skips for specific materials (waste	
		segregation)'	
"On Site Practices"	OP1	'Construction with standard materials'	
	OP2	'On-site materials compactors'	
	OP3	Waste auditing to monitor and record environmental	
		performance on-site'	
	OP4	'Low Waste Construction Technologies'	
	OP5	'Periodic checks on the use of C&D waste containers'	

storage, workers/equipment, on-site material management, and factors related to materials handling and transportation. The rvalue on each of measured item ranges from 0.56 to 0.82 that is greater than the acceptable correlation loading value of > 0.05. The revised model has been estimated in the light of initial model loading values. The loading items which had lower than 0.05 correlation values were removed in the revised model. In total, 06 items from 02 latent variables out of 27 loading items on 05 latent variables were removed from the revised model. Of these 06 removed items, 05 were from latent variable on onsite material management, these items were MM1: "onsite materials damage", MM2: "poor site management and supervision", MM3: "manufacturing defects", MM4: "packaging defects", MM5: "lack of environmental awareness", and one item EF4: "rework (e.g., due to use of wrong material, poor workmanship)" has also been removed from worker/equipment related factors.

Table 6 indicates the covariance values of initial model. The pvalue of all these covariance found significant, indicating that design related factors are strongly correlated with storage related factors (r = 0.538, S.E = 0.066, CR = 8.089, P= <0.05), worker/equipment related factors (r = 0.513, S.E = 0.067, CR = 7.663, P= <0.05), on-site material management (r = 0.204, S.E = 0.038, CR = 5.375, P= <0.05), and materials handling & transportation. Similarly, the other factors such as storage related factors, worker/equipment related factors, on-site material management, and materials handling and transportation factors are strongly correlated with each other's (as shown in Table 6).

The values of various model fit indices (as shown in Table 7) are within the standard range which describes that model values are comparable with the values of Model Goodness of fit indices. It indicates significance of the model. The "Tucker- Lewis Index" (TLI) values are greater than the acceptable value > 0.09. The "Comparative Fit Index" (CFI) values are 0.929, and the "Goodness of Fit

Index" (GFI) values are 0.922 which are greater than the acceptable values 0.09. The RMSEA values are also 0.046 which is less than the acceptable value of < 0.008, indicating that the indices of the revised model support the model. Thus, the revised model is accepted.

The section 3.2 presents the findings on case study II, indicating the factors that contribute in the minimization of the construction waste, as well as the association of these factors with each other.

### 3.2. Case study II

The Fig. 4 presents the initial model using confirmatory factor analysis approach. The five latent variables include "contract management", "materials logistics management", "materials reuse", "waste segregation", "onsite practices" for minimizing the construction waste in the construction sites. The loading ranged from.54 to.84 on each tested item, which is higher than the permissible loading value of > 0.05.

Table 8 indicates the covariance values of initial model. The pvalue of all these covariances is significant, indicating that contract management is strongly correlated with materials logistics management, materials reuse, waste segregation, onsite practices. Similarly, materials logistics management is significantly positively correlated with materials reuse, waste segregation, and onsite practices. The materials reuse is also positively correlated with waste segregation, onsite practices. The waste segregation is also positively correlated with onsite practices.

The values of initial model fit (as shown in Fig. 4) indices given in Table 9 lie short well within the standard range which describes that model does not fall into Model Goodness of fit Values. This proves non– significance of the model. The "Tucker- Lewis Index" (TLI) is the comparison of the proposed and measured model for the different values of the chi-square. The second point in the

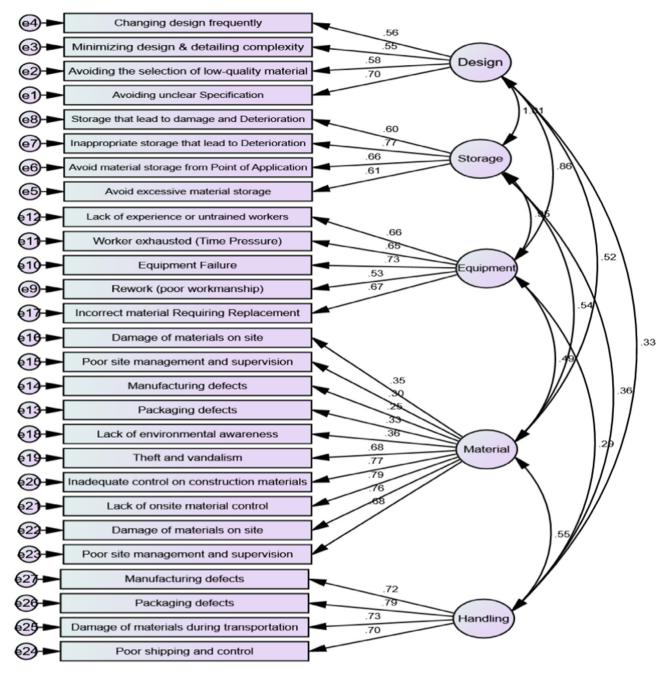


Fig. 2. Initial model on factors contributing in construction waste maximization.

Table 4

Covariance values of initial model on factors contributing in construction waste maximization.

Factors		Factors	Estimate	S.E.	C.R.	P- value
Design	< _>	Storage	0.529	0.055	9.099	•••
Design	< _>	Worker/equipment	0.522	0.056	6.552	•••
Design	< _>	On-site material management	0.204	0.029	5.265	•••
Design	< _>	Materials handling & transportation	0.222	0.029	2.942	0.024
Storage	< _>	Worker/equipment	0.450	0.050	6.525	•••
Storage	< _>	On-site material management	0.259	0.020	5.292	•••
Storage	< _>	Materials handling & transportation	0.262	0.022	5.209	•••
Worker/equipment	< _>	On-site material management	0.225	0.022	2.925	0.025
Worker/equipment	< _>	Materials handling & transportation	0.242	0.026	2.925	•••
On-site material management	< _>	Materials handling & transportation	0.222	0.022	6.052	•••

Model Fit Indices for initial model on factors contributing in construction waste maximization.

Goodness-of-Fit Measure	Criteria	Values	Remarks
'CMIN/DF'	$\leq 2 \text{ or } 3$	6.336 (p = 0.000)	Fail
'Tucker–Lewis index' (TLI)	> 0.9	0.600	Fail
'Comparative Fit Index' (CFI)	> 0.9	0.643	Fail
'Root Mean Square Error of Approximation' (RMSEA)	< 0.093	0.054	Fail
'Goodness of Fit Index' (GFI)	> 0.9	0.657	Fail
'Parsimony Goodness of Fit Index' (PGFI)	> 0.5	0.546	Fail

Table 9 is the "Comparative Fit Index" (CFI) tries to find the correct model for the inconsistency between the data set and the hypothesized values. It helps in arranging the sample size for the chi square between the fit and normal index model. The first point in the table is the absolute fit indicates how well the data is repre-

sented by the researcher. The above data is analyzed by CMIN/DF which is basically a "chi square divided by the degree of freedom". Root Mean Square Error of Approximation (RMESA) is a most commonly used method which is used to correct the tendency of the Chi-square value. The "Goodness of Fit Index" (GFI) is a "measurement between the hypothesized model and the covariance of the data set". The Adjusted "Goodness of Fit Index" (AGFI) corrects the values of the goodness index GFI. A GFI value is disturbed by the latent or uncommon variables. The Parsimony "Goodness-of-Fit Index" (PGFI) values are 0.074 that is above the acceptable value of > 0.5 test support the model which is simply an advancement of the goodness model index. These different tests help in the estimation of different variables of the data set. The overall values suggest that the model does not fit in the standard model fit indices 9 as shown in Table 9). Therefore, the model has been revised (as shown in Fig. 5).

The Fig. 5 presents the revised model using confirmatory factor analysis approach. The five latent variables include contract management, materials logistics management, materials reuse, waste

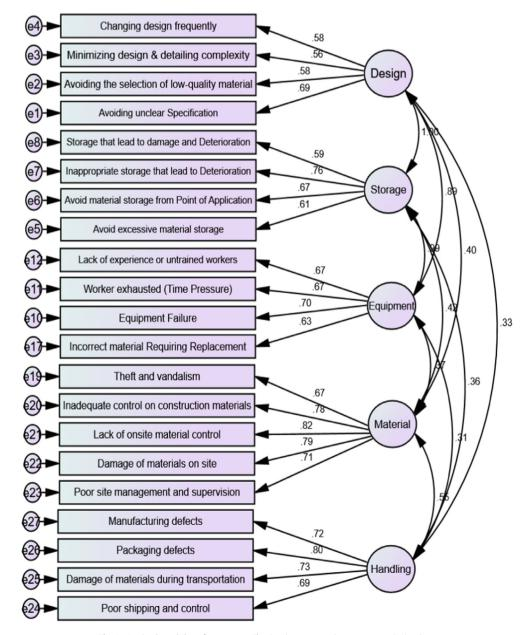


Fig. 3. Revised model on factors contributing in construction waste maximization.

Covariance values of revised		

Factors		Factors	Estimate	S.E.	C.R.	P-value
Design	< _>	Storage	0.561	0.051	6.081	***
Design	< _>	Worker/equipment	0.537	0.057	7.236	•••
Design	< _>	On-site material management	0.201	0.041	6.355	•••
Design	< _>	Materials handling & transportation	0.306	0.047	2.761	••••
Storage	< _>	Worker/equipment	0.471	0.063	7.413	•••
Storage	< _>	On-site material management	0.183	0.037	5.269	•••
Storage	< _>	Materials handling & transportation	0.169	0.031	6.141	•••
Worker/equipment	< _>	On-site material management	0.135	0.029	3.523	
Worker/equipment	< _>	Materials handling & transportation	0.147	0.035	3.953	•••
On-site material management	< _>	Materials handling & transportation	0.226	0.039	6.710	•••

•••• P < 0.001.

#### Table 7

Model fit Indices for revised model on factors contributing in construction waste maximization.

Good	Iness-of-Fit Measure	Criteria	Values	Remarks
'CMI	N/DF'	$\leq$ 2 or 3	2.436 (p = 0.000)	Pass
'Com	ter-Lewis index (TLI)' parative Fit Index (CFI)'	> 0.9 > 0.9	0.900 0.929	Pass Pass
Aj	Mean Square Error of pproximation' (RMSEA) dness of Fit Index' (GFI)	< 0.08	0.046	Pass Pass
	imony Goodness of Fit Index' (PGFI)		0.837	Pass

segregation, onsite practices for minimizing the construction waste in the construction sites. The loading on each of measured item ranges between 0.53 and 0.84 which is greater than the acceptable loading value of > 0.05.

Table 10 indicates the covariance values of initial model. The pvalue of all these covariances is significant, indicating that contract management is strongly correlated with materials logistics management, materials reuse, waste segregation, onsite practices. Similarly, materials logistics management is significantly positively correlated with materials reuse, waste segregation, and onsite practices. The materials reuse is also positively correlated with waste segregation, onsite practices. The waste segregation is also positively correlated with onsite practices.

The values of various model fit indices (as shown in Table 11) lie well within the standard range which describes that model fall into Model Goodness of fit Values. This indicates significance of the model. The "Tucker- Lewis Index" (TLI) values are greater than the acceptable value > 0.09. The "Comparative Fit Index" (CFI) values are 0.909, and the "Goodness of Fit Index" (GFI) values are 0.910 which are greater than the acceptable values 0.09. The RMSEA values are also 0.074 which is less than the acceptable value of < 0.0.08, indicating that the indices of the revised model support the model. Thus, the revised model is accepted.

The Standardized residual covariance values of revised model on factors contributing in construction waste minimization were estimated (as shown in Table 12). Value smaller than 2.58 indicates a good covariance between the hypothetical and the data (Dimitroulopoulou et al., 2001). As demonstrated in Table 12, there is no value>2.58. The values range between -023 and 2.514.

# 4. Discussion

The present study proposes two models that validate the factors that contribute in maximizing and minimizing the construction waste. The factors related to construction waste minimizations which are validated statistically in the present study are contract management, materials logistic management, materials reuse, and waste segregation. The factors that contribute in the construction waste maximization include design, storage, worker/equipment, onsite material management, and materials handling and transportation. The findings of our study support the findings of other studies that reported waste is caused by a variety of circumstances, including inadequate worker skills (Chen et al., 2002; Kulatunga et al., 2006), behavior and incapability (Al-Sari et al., 2012), and subcontracting agreements has an impact on the waste creation rate (John and Itodo, 2013). The findings of our study are also comparable with the findings of other studies that reported poor material handling is a major cause of waste, which includes damage during shipping, unpacked supplies, and discarded packaging (Al-Hajj and Hamani, 2011; Bekr, 2014; Craven et al., 1994). Waste can result from purchase and procurement practices including poor ordering and delivery (Al-Hajj and Hamani, 2011). Items that don't adhere to standards and a lack of a procurement strategy are further problems (Bossink and Brouwers, 1996). Additionally, it has been highlighted that design modifications account for a sizable portion of construction waste (Bekr, 2014). Supplies that have already been purchased by the contractor in accordance with the initial plan may be wasted if they are changed and subsequently returned. Furthermore, any design modifications would be useless if the structure had already been built because they would call for the dismantling or demolition of the existing components. Our study's results confirm previous research that poor material stacking and inefficient storage, such as keeping cement in a moist or wet environment, are major contributors to waste (Bekr, 2014: Enshassi, 1996). The findings of our study showed a strong positive relationship between materials logistics management and materials reuse in minimizing the construction waste. The other study reported that materials contribute for around 50-60 % of a project's cost; therefore any decrease in waste has a significant impact on project cost savings (Khanh and Kim, 2015). Despite the fact that the Pakistani government has prioritized the management of construction and demolition operations, the rate of recycling is just 5 %, which is extremely low when compared to other developing nations due to poor infrastructure (Bilal et al., 2020; Khan et al., 2020).

The findings of our study found a strong positive relationship between onsite management practices and materials logistics management, contract management, materials reuse, and waste segregation in minimizing the construction waste. The other studies reported that due to inadequate management, untrained personnel, and poor quality standards, several countries across the world are confronting the difficulty of controlling the output of waste materials from the construction sector in the form of tiles, bricks, and cement from construction sites. Countries such as Europe and Malaysia attempted to reduce waste materials output by up to 50 % by enacting legislation and establishing reuse and recycling or multiple approach systems (Allen & Iano, n.d.; Liu et al., 2015). Furthermore, governments and environmental regulatory

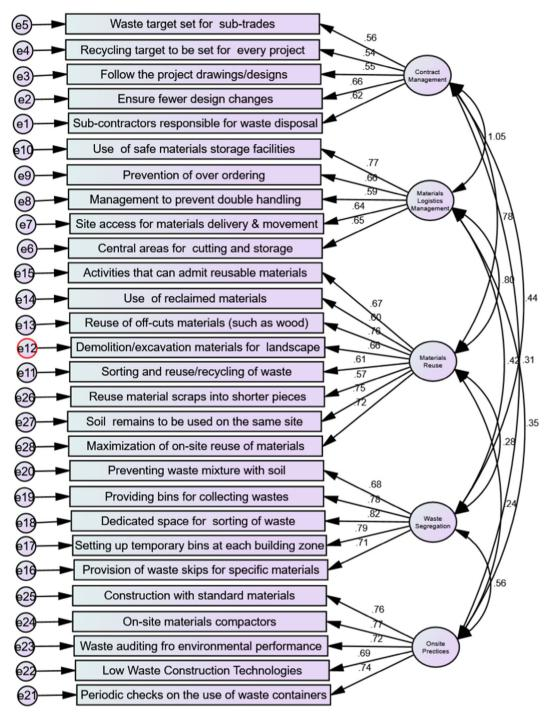


Fig. 4. Initial model on factors contributing in construction waste minimization.

agencies all over the world have created laws and standards for construction operations in order to reduce harmful environmental consequences (Liu et al., 2020). Developing countries such as Malaysia and South Korea recycle 45–70 % of construction debris yearly by implementing environmental impact assessments (Khan et al., 2020).

The study broadens its discussion and suggests that in construction industry, the waste requires to undergo an action of pretreatment prior to being discarded in the landfills. In waste management, a concept of 3R is used to treat the waste before disposing it off in the landfills. The standard of waste management began from the reduction of waste, reuse, and recycling of waste and ultimately throws away in the landfills. At the end, the cycle of construction waste management will wind up at landfill. Consequently, it is crucial to viably use the assets of construction to lessen the waste generation. Franchetti & Apul (2012) explained that the on-site strategy of recycling aims to isolate the construction waste and after isolation it is utilized in form of raw material in other different processes of construction. At the same time, the off-site strategy of recycling aims to separate the construction waste and then ship it to the other companies with the goal that this waste can be utilized as the raw material. It is important for a recycling program to have government participation in order to make it successful in construction industry. Through recycling

Covariance Values of Initial model on factors contributing in construction waste minimization.

Factors		Factors	Estimate	S.E.	C.R.	P-value
Contract	< _>	Materials Logistics	0.550	0.067	8.271	***
Contract	< _>	Materials Reuse	0.405	0.056	7.268	***
Contract	< _>	Waste Segregation	0.194	0.035	5.573	***
Contract	< _>	Onsite Practices	0.151	0.036	4.215	***
Materials Logistics	< _>	Materials Reuse	0.398	0.053	7.499	***
Materials Logistics	< _>	Waste Segregation	0.178	0.032	5.606	***
Materials Logistics	< _>	Onsite Practices	0.163	0.034	4.853	***
Materials Reuse	< _>	Waste Segregation	0.117	0.028	4.162	***
Materials Reuse	< _>	Onsite Practices	0.109	0.030	3.588	***
Waste Segregation	< _>	Onsite Practices	0.216	0.031	7.013	***

<sup>\*\*</sup> P < 0.001.

#### Table 9

Model Fit Indices for Initial model on factors contributing in construction waste minimization.

Goodness-of-Fit Measure	Criteria	Values	Remarks
'CMIN/DF'	$\leq 2 \text{ or } 3$		Fail
		(p = 0.000)	
'Tucker-Lewis index' (TLI)	> 0.9	0.769	Fail
'Comparative Fit Index' (CFI)	> 0.9	0.792	Fail
'Root Mean Square Error of	< 0.093	0.054	Fail
Approximation' (RMSEA)			
'Goodness of Fit Index' (GFI)	> 0.9	0.778	Fail
'Parsimony Goodness of Fit Index' (PGFI)	> 0.5	0.074	Fail

not only the negative effect on environment will be reduce yet it also guarantees the future availability of the raw material.

The key participants in the construction sector in emerging nations such as China, Malaysia, India, and Pakistan favor the "take-make-consume-dispose of" model (Ahn et al., 2013). Assets were seen sufficient and readily available under this notion, and disposing of used items was deemed a far more cost-effective choice than reuse or waste management (Chen et al., 2016; Liu et al., 2020). In Pakistan, there is also a general lack of understanding and acceptability of waste management. This circumstance necessitates the immediate implementation of sustainable and friendly environmental practices EPs, as well as measures that

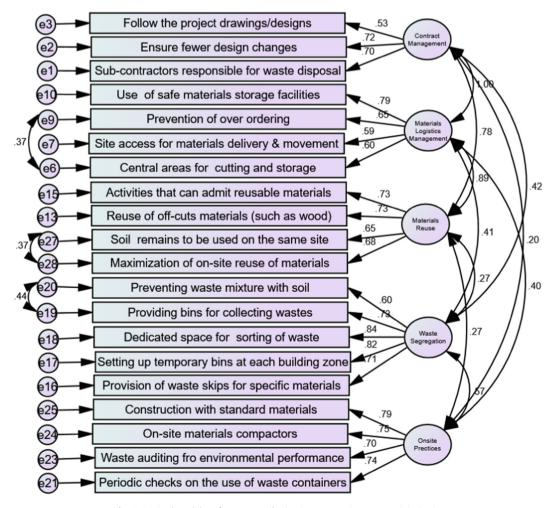


Fig. 5. Revised model on factors contributing in construction waste minimization.

Covariance values of revised model on f	factors contributing in	construction waste	minimization
covariance values of revised model on r	actors contributing in	Construction waste	mmmillacion.

Factors		Factors	Estimate	S.E.	C.R.	P-value
Contract	< _>	Materials Logistics	0.538	0.066	8.089	***
Contract	< _>	Materials Reuse	0.513	0.067	7.663	***
Contract	< _>	Waste Segregation	0.204	0.038	5.375	***
Contract	< _>	Onsite Practices	0.111	0.039	2.841	0.004
Materials Logistics	< _>	Materials Reuse	0.460	0.060	7.615	***
Materials Logistics	< _>	Waste Segregation	0.159	0.030	5.282	***
Materials Logistics	< _>	Onsite Practices	0.171	0.033	5.109	•••
Materials Reuse	< _>	Waste Segregation	0.126	0.033	3.825	***
Materials Reuse	< _>	Onsite Practices	0.142	0.037	3.825	***
Waste Segregation	< _>	Onsite Practices	0.223	0.032	7.061	***

P < 0.001.

#### Table 11

Model fit indices for revised model on factors contributing in construction waste minimization.

Goodness-of-Fit Measure	Criteria	Values	Remarks		
'CMIN/DF'	<u>≤</u> 3	2.930 (p = 0.000)	Pass		
'Tucker-Lewis index' (TLI)	> 0.9	0.910	Pass		
'Comparative Fit Index' (CFI)	> 0.9	0.909	Pass		
'Root Mean Square Error of Approximation' (RMSEA)	< 0.08	0.074	Pass		
'Goodness of Fit Index' (GFI)	> 0.9	0.910	Pass		

aid in mitigating the harmful impact of construction projects on the environment (Liu et al., 2020). Researchers and practitioners are always advocating for the deployment of effective EPs, with increased pressure from consumers and the acting government to reduce the negative consequences of construction operations (Ullah et al., 2017). Lack of research on EPs' implementation in projects, increased demand from governments and stakeholders, and increased expenses all contribute to operational management conflicts (Shi et al., 2013).

The construction industry has always been criticized of contributing to environmental pollution (Allen and Iano, n.d.; Anderson et al., 2015; Du et al., n.d.). This criticism is supported by the fact that the construction sector consumed a significant amount of its gross domestic product and ranked first among other sectors in terms of identifying sources of carbon emissions in the environment. Pakistan has taken attempts to safeguard the environment by including environmental impact assessment (EIA) into

project design and on September 3, 1997, it approved its first law, "The Pakistan Environment Protection Act 1997." "An Act to provide for the preservation, conservation, rehabilitation, and enhancement of the environment, the prevention and control of pollution, and the promotion of sustainable development," according to the act's context. In Pakistan and other nations, EIA has been declared a legal obligation for all types of project development and execution (Nadeem and Fischer, 2011). EIA serves as a foundation for evaluating environmental actions (EPs). The Pakistan Environment Protection Agency (Pak-EPA) originally proposed the developed form before enacting legislative laws and instructions in this regard. EIA is now being carried out in Pakistan to examine EPs in all development and construction activities (Nadeem and Fischer, 2011). The Ministry of Environment in Pakistan published a policy on 2005 named as national environment policy act. The view of this act was to form incorporated environment management policy for Pakistan within the structure of the sections of NEPA i.e. waste and water management, air quality, bio-diversity. This act enfolds the management regarding pollutants, reconciliation of the way toward improving and ensuring environment along the private or public areas, and the making of a "Public Environment Policy Implementation Committee" for the execution and observing procedures for the affirmed environmental strategy.

Lately, the construction industry has shown realization towards not only the requirement to become environmentally accountable but also regarding the advantages of sustainable construction. There is a campaign going on to foster costing and life cycle evaluation. Likewise, there is a way to evaluate the environmental cost of construction to disguise the externalities of activities related to

Table 12

Standardized residual covariance values of revised model on factors contributing in construction waste minimization.

	MR8	MR7	OS1	OS2	OS3	OS5	WS1	WS2	WS3	WS4	WS5	MR1	MR3	LM1	LM2	LM4	LM5	CM3	CM4	CM5
MR8	0.000																			
MR7	0.000	0.000																		
OS1	0.740	0.190	0.000																	
OS2	-1.858	-1.181	-0.407	0.000																
OS3	0.581	0.910	-0.399	0.972	0.000															
OS5	-0.246	-1.176	0.463	-0.364	-0.099	0.000														
WS1	2.330	0.639	1.006	0.635	-1.606	1.267	0.000													
WS2	0.872	0.308	-1.201	0.832	-2.566	-0.581	0.000	0.000												
WS3	0.271	0.387	0.061	0.426	-1.135	-0.265	-0.146	0.373	0.000											
WS4	0.510	0.232	0.442	0.556	-0.969	-0.407	-0.615	-0.918	0.435	0.000										
WS5	0.355	-0.772	1.326	1.850	-1.444	1.739	0.428	0.713	-0.866	0.333	0.000									
MR1	-1.044	-0.581	0.253	0.352	0.473	-0.639	0.365	1.079	0.127	-0.484	0.339	0.000								
MR3	0.344	1.096	0.281	0.351	1.416	-1.158	1.055	-0.878	-0.417	-0.708	-0.686	0.142	0.000							
LM1	-0.077	-1.100	0.436	-0.409	-0.080	-1.450	1.623	1.133	-0.770	-1.364	-2.158	-0.065	-0.240	0.000						
LM2	0.712	-0.394	1.962	1.315	2.261	2.002	0.967	0.888	0.014	0.309	1.279	1.435	-1.626	0.117	0.000					
LM4	0.094	0.708	-1.328	-1.862	-1.394	-1.512	0.604	1.951	1.757	-0.210	0.134	0.621	0.893	-0.334	-0.570	0.000				
LM5	1.531	-0.699	1.509	-0.450	0.870	0.466	1.381	1.096	1.018	-0.770	1.570	1.156	-1.321	-0.502	0.000	2.281	0.000			
CM3	0.350	0.882	0.366	-0.877	0.513	-0.948	0.702	0.464	-1.602	-1.598	-1.330	0.192	1.024	0.464	-1.089	1.524	0.561	0.000	1	
CM4	0.941	-0.023	-0.293	1.493	-0.774	0.141	2.501	2.139	-0.100	-0.283	-0.064	0.237	-1.656	0.328	-0.480	-0.611	-1.110	0.560	0.000	
CM5	0.858	0.899	0.606	0.225	-1.185	-0.242	1.834	2.514	-0.345	-0.085	-0.839	0.270	-1.228	0.495	-0.217	-0.467	-0.515	-1.752	0.522	0.000

#### A. Nawaz, J. Chen and X. Su

the construction. Numerous nations have started working on the projects that foster proficiency in construction with regard to utilization of workers, equipment, and materials. There is a developing promotion for the buying and utilization of recycled materials and products used in constructions. A lot of effort is required to develop procedures that emphasize on the waste prevention, decrease, reuse and recycling on construction site. Moreover, governments have progressively presented regulations and motivating force instruments which make it difficult to continue the practices intended to reduce. Of specific significance is the documentation of good strategies that show the financial benefit of elective waste administration choices for construction areas.

#### 5. Limitation of the study

The present study adopted survey method which has always its limitations. The questionnaire's survey is always subject to participants' understanding with the question statements, language, concept and language, as well as understanding with the subject, and respondents' attention while answering the survey. Although, the questionnaire was pilot tested by the experts and it was tried to reduce the bias in answering the questions. Thus, it is noted as one of the limitations of the study that can effect on the outcomes of the findings. The other limitation may include the selection of the latent factors for measuring the factors that contribute in construction waste minimization and maximization. Although, a thoroughly review of the literature was conducted in order to identify these factors, as well as experts opinion was also sought on these factors. But since this is a quantitative study therefore, there is always chance that this study might have overlooked the other factors that are more important in the context of the present study. Therefore, we suggest a qualitative research study for in-depth understanding and identifying the factors important to construction waste minimization and maximization.

## 6. Conclusion

The results of the study concluded that critical management practices such as contract management, materials logistics management, materials reuse, waste segregation, and onsite practices are strongly correlated with each other and are contributing factors in the minimizing the waste in the construction sites. It also concluded that the poor handling of factors in critical management practices such as design, storage, worker/equipment, onsite material management, materials handling and transportation result in construction waste maximization. The study recommends that materials used in construction that produces waste can be reduced through proper management. It is extremely important for constructors to must recognize the accurate amount of raw material that is require for project completion, and also must conduct the proper estimation of waste that certain amount of material can produce. Therefore, by closely foreseeing the amount of waste that material can produce, the onsite management can make positive efforts in reducing the amount of waste. This reduction in waste can also be valuable for reducing the negative impact of project activities on environment and human well-being. Therefore, it is imperative for the contractors that they must start to plan regarding the waste and employ effective material logistics management, recycling and reusing strategy.

Furthermore, the inappropriate materials logistics management which includes factors such as poor transportation, insufficient instrument about material handling, inappropriate storage leading damages or deterioration and inadequate stacking and insufficient storage. Therefore, an appropriate strategy for materials logistics management should be prepared for transportation and storing

the material because the material of construction industry is often exposed to weather threat. Thus, an appropriate management of materials logistics and storage could reduce the waste because all materials at one place could be managed effectively. In addition, the onsite management practices that can avoid the waste due to poor workmanship, shortage of workers at site, lack productivity/worker exhausted due to too much overtime and lack of on-site material control. These factors relate to ineffective operations and inefficiency within the work (Fisher and Marshall, 2009). Therefore, it is imperative for the contractors that workers should not be asked for extra work and overtime since this becomes a source of exhaustion and demotivates them to work effectively and efficiently. Meanwhile, this could also reduce turnover and effectiveness and efficiency at work that may also contribute waste reduction. The study is significant and carries important practical implications in terms of presenting the models on factors contributing to construction waste minimization and maximization. The identification of these factors (contract, materials logistics, materials reuse, and waste segregation) was critical for construction waste management that helps in minimizing the construction waste. On other hand, the identifications of factors (design, storage, worker/equipment, onsite material management, material handling & transportation) contributing in the construction waste maximization will also help the project managers, field engineers, consultants, civil engineers in reducing the construction waste.

#### **Declaration of Competing Interest**

The authors declare that they have no known competing financial interests or personal relationships that could have appeared to influence the work reported in this paper.

#### Acknowledgements

The Study is supported by the Center of Balance Architecture, Zhejiang University

#### References

- Ahn, Y.H., Pearce, A.R., Wang, Y., Wang, G., 2013. Drivers and barriers of sustainable design and construction: The perception of green building experience. Int. J. Sustain. Build. Technol. Urban Dev. 4, 35–45. https://doi.org/10.1080/ 2093761X.2012.759887.
- Al-Hajj, A., Hamani, K., 2011. Material Waste in the UAE Construction Industry: Main Causes and Minimization Practices. Archit. Eng. Des. Manag. 7, 221–235. https://doi.org/10.1080/17452007.2011.594576.
- Ali, T.H., Akhund, M.A., Memon, N.A., Memon, A.H., Imad, H.U., Khahro, S.H., 2019. Application of Artifical Intelligence in Construction Waste Management. Proc. 2019 8th Int. Conf. Ind. Technol. Manag. ICITM 2019, 50–55. https://doi.org/ 10.1109/ICITM.2019.8710680.

Allen, E., Iano, J., n.d. Edward Allen and Joseph Iano.

- Al-Sari, M.I., Al-Khatib, I.A., Avraamides, M., Fatta-Kassinos, D., 2012. A study on the attitudes and behavioural influence of construction waste management in occupied Palestinian territory. Waste Manag. Res. 30, 122–136. https://doi.org/ 10.1177/0734242X11423066.
- Anderson, J.E., Wulfhorst, G., Lang, W., 2015. Energy analysis of the built environment—A review and outlook. Renew. Sustain. Energy Rev. 44, 149– 158. https://doi.org/10.1016/J.RSER.2014.12.027.
- Arpaci, I., Baloğlu, M., Kesici, Ş., 2019. A multi-group analysis of the effects of individual differences in mindfulness on nomophobia. Inf. Dev. 35, 333–341. https://doi.org/10.1177/0266666917745350.
- Ayuso Sanchez, J., Ikaga, T., Vega Sanchez, S., 2018. Quantitative improvement in workplace performance through biophilic design: A pilot experiment case study. Energy Build. 177, 316–328. https://doi.org/10.1016/J. ENBUILD.2018.07.065.
- Begum, R.A., Siwar, C., Pereira, J.J., Jaafar, A.H., 2006. A benefit-cost analysis on the economic feasibility of construction waste minimisation: The case of Malaysia. Resour. Conserv. Recycl. 48 (1), 86–98.
- Bekr, G.A., 2014. Study of the Causes and Magnitude of Wastage of Materials on Construction Sites in Jordan. J. Constr. Eng. 2014, 1–6. https://doi.org/10.1155/ 2014/283298.

- Bilal, M., Khan, K.I.A., Thaheem, M.J., Nasir, A.R., 2020. Current state and barriers to the circular economy in the building sector: Towards a mitigation framework. J. Clean. Prod. 276, https://doi.org/10.1016/j.jclepro.2020.123250 123250.
- Bossink, B. a. G., Brouwers, H.J.H., 1996. Wate Quantification and Source Evaluation. pdf. J. Constr. Eng. Manag.
- Chen, Z., Li, H., Wong, C.T.C., 2002. An application of bar-code system for reducing construction wastes. Autom. Constr. 11, 521–533. https://doi.org/10.1016/ S0926-5805(01)00063-2.
- Chen, P.H., Ong, C.F., Hsu, S.C., 2016. Understanding the relationships between environmental management practices and financial performances of multinational construction firms. J. Clean. Prod. 139, 750–760. https://doi.org/ 10.1016/j.jclepro.2016.08.109.
- Craven, D.J., Okraglik, H.M., Eilenberg, I.M., 1994. Construction Waste and a New Design Methodology. Sustain. Constr. 16, 89–98.
- Darby, J.A., 2007. Open-ended course evaluations: A response rate problem? J. Eur. Ind. Train. 31, 402–412. https://doi.org/10.1108/03090590710756828.
- de Magalhães, R.F., Danilevicz, Â. de M.F., Saurin, T.A., 2017. Reducing construction waste: A study of urban infrastructure projects. Waste Manag. 67, 265–277. https://doi.org/10.1016/j.wasman.2017.05.025.
- Dimitroulopoulou, C., Ashmore, M.R., Byrne, M.A., Kinnersley, R.P., 2001. Modelling of indoor exposure to nitrogen dioxide in the UK. Atmos. Environ. 35, 269–279. https://doi.org/10.1016/S1352-2310(00)00176-X.
- Dinesh, S., Sethuraman, R., Sivaprakasam, S., 2017. International Journal of Engineering Research and Modern Education The review on lean construction an effective approach in construction industry international Journal of Engineering Research and Modern Education 119–123. https://doi.org/ 10.5281/zenodo.570523.
- Du, Q., Deng, Y., Zhou, J., Wu, J., Pang, Q., n.d. Spatial spillover effect of carbon emission efficiency in the construction industry of China. https://doi.org/ 10.1007/s11356-021-15747-9/Published.
- Enshassi, A., 1996. Materials control and waste on building sites: Data in the study was obtained from 86 housing projects on several locations in the Gaza Strip. Build. Res. Inf. 24, 31–34. https://doi.org/10.1080/09613219608727495.
- Fisher, M.J., Marshall, A.P., 2009. Understanding descriptive statistics. Aust. Crit. Care 22, 93–97. https://doi.org/10.1016/j.aucc.2008.11.003.
- Formoso, C.T., 1999. Method for waste control in the building industryl. 7th Annu. Conf. Int. Gr. Lean Constr.
- Franchetti, M.J., Apul, D., 2012. Carbon Footprint Analysis. CRC Press. https://doi. org/10.1201/b12173.
- Guerra, B.C., Leite, F., Faust, K.M., 2020. 4D-BIM to enhance construction waste reuse and recycle planning: Case studies on concrete and drywall waste streams. Waste Manag. 116, 79–90. https://doi.org/10.1016/j. wasman.2020.07.035.
- Hwang, B.G., Yeo, Z.B., 2011. Perception on benefits of construction waste management in the Singapore construction industry. Eng. Constr. Archit. Manag. 18, 394–406. https://doi.org/10.1108/09699981111145835.
- Jain, M.S., 2021. A mini review on generation, handling, and initiatives to tackle construction and demolition waste in India. Environ. Technol. Innov. 22,. https://doi.org/10.1016/j.eti.2021.101490 101490.
- John, A.O., Itodo, D.E., 2013. Professionals' views of material wastage on construction sites and cost overruns. Organ. Technol. Manag. Constr. An Int. J. 5, 747–757. https://doi.org/10.5592/otmcj.2013.1.11.
- Khan, M., Chaudhry, M.N., Ahmad, S.R., Saif, S., Mehmood, A., 2020. Performance of EIA authority and effectiveness of EIA system in Pakistan. Environ. Impact Assess. Rev. 81, https://doi.org/10.1016/j.eiar.2019.106357 106357.
- Khanh, H.D., Kim, S.Y., 2015. Development of waste occurrence level indicator in Vietnam construction industry. Eng. Constr. Archit. Manag. 22, 715–731. https://doi.org/10.1108/ECAM-01-2014-0005.

- Kolaventi, S.S., Tezeswi, T.P., Kumar, M.V.N.S., 2018. A Modeling Approach to Construction Waste Management 11–20. https://doi.org/10.1061/ 9780784482032.002.
- Kulatunga, U., Amaratunga, D., Haigh, R., Rameezdeen, R., 2006. Attitudes and perceptions of construction workforce on construction waste in Sri Lanka. Manag. Environ. Qual. An Int. J. 17, 57–72. https://doi.org/10.1108/14777830610639440. Lau, H.H., Whyte, A.A., Law, P.L., 2008. Composition and characteristics of
- Lau, H.H., Whyte, A.A., Law, P.L., 2008. Composition and characteristics of construction waste generated by residential housing project. Int. J. Environ. Res. 2, 261–268.
- Liu, Z., Osmani, M., Demian, P., Baldwin, A., 2015. A BIM-aided construction waste minimisation framework. Autom. Constr. 59, 1–23.
- Liu, J., Teng, Y., Wang, D., Gong, E., 2020. System dynamic analysis of construction waste recycling industry chain in China. Environ Sci Pollut Res 27 (30), 37260– 37277.
- Nadeem, O., Fischer, T.B., 2011. An evaluation framework for effective public participation in EIA in Pakistan. Environ. Impact Assess. Rev. 31, 36–47. https:// doi.org/10.1016/j.eiar.2010.01.003.
- Nagapan, S., Abdul Rahman, I., Asmi, A., 2012. Factors Contributing to Physical and Non-Physical Waste Generation in Construction Industry. Int. J. Adv. Appl. Sci. 1 https://doi.org/10.11591/ijaas.v1i1.476.
- Nawaz, A., Waqar, A., Shah, S., Sajid, M., Khalid, M., 2019. An innovative framework for risk management in construction projects in developing countries: Evidence from Pakistan. Risks 7 (1), 24.
- Poon, C.S., Yu, A.T.W., Ng, L.H., 2001. On-site sorting of construction and demolition waste in Hong Kong. Resour. Conserv. Recycl. 32, 157–172. https://doi.org/ 10.1016/S0921-3449(01)00052-0.
- Rakib, M.A.A., Rana, M.S., Rahman, M.M., Abbas, F.I., 2021. Dry and Wet Waste Segregation and Management System. Eur. J. Eng. Technol. Res. 6, 129–133 https://doi.org/10.24018/ejers.2021.6.5.2531.
- Shi, Q., Zuo, J., Huang, R., Huang, J., Pullen, S., 2013. Identifying the critical factors for green construction - An empirical study in China. Habitat Int. 40, 1–8. https:// doi.org/10.1016/j.habitatint.2013.01.003.
- Spišáková, M., Mésároš, P., Mandičák, T., 2021. Construction waste audit in the framework of sustainable waste management in construction projects—case study. Buildings 11, 1–16. https://doi.org/10.3390/buildings11020061.
- Ullah, F., Thaheem, M.J., Siddiqui, S.Q., Khurshid, M.B., 2017. Influence of Six Sigma on project success in construction industry of Pakistan. TQM J. 29, 276–309. https://doi.org/10.1108/TQM-11-2015-0136.
- Ulubeyli, S., Kazaz, A., Arslan, V., 2017. Construction and Demolition Waste Recycling Plants Revisited: Management Issues. Procedia Eng. 172, 1190– 1197. https://doi.org/10.1016/j.proeng.2017.02.139.
- Wang, J., Wu, H., Tam, V.W.Y., Zuo, J., 2019. Considering life-cycle environmental impacts and society's willingness for optimizing construction and demolition waste management fee: An empirical study of China. J. Clean. Prod. 206, 1004– 1014. https://doi.org/10.1016/j.jclepro.2018.09.170.
- WRAP, 2007. "Achieving good practice waste minimisation and management: guidance for construction clients, design teams and contractors.". Yusof, N., Awang, H., Iranmanesh, M., 2017. Determinants and outcomes of
- Yusof, N., Awang, H., Iranmanesh, M., 2017. Determinants and outcomes of environmental practices in Malaysian construction projects. J. Clean. Prod. 156, 345–354. https://doi.org/10.1016/j.jclepro.2017.04.064.
- Zheng, L., Wu, H., Zhang, H., Duan, H., Wang, J., Jiang, W., Dong, B., Liu, G., Zuo, J., Song, Q., 2017. Characterizing the generation and flows of construction and demolition waste in China. Constr. Build. Mater. 136, 405–413.
- Zia, A., Khan, A.A., 2021. Effectiveness of bagasse ash for performance improvement of asphalt concrete pavements. SN Appl. Sci. 3, 1–11.
- Zia, A., Pu, Z., Holly, I., Umar, T., Tariq, M.A.U.R., Suffan, M., 2022. A Comprehensive Review of Incorporating Steel Fibers of Waste Tires in Cement Composites and Its Applications. Materials (Basel). 15, 7420.